Graduation Summary 2015-2016



......3

Office of Institutional Research • No. 28, September 2016 • http://oregonstate.edu/admin/aa/ir/retention-degree-graduation-reports

Statistics on OSU degrees and certificates earned in Summer, Fall, Winter, or Spring. If you have questions, please contact the Office of Institutional Research at 541-737-9600.

Degrees Conferred by Degree Type 2013-2014 2014-2015 2015-2016

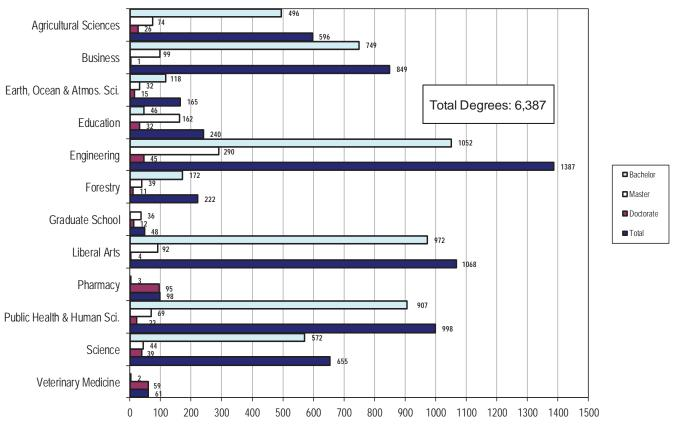
Oregon State

	2010 2014	2014 2010	2010 201
Doctor of Education	-	-	4
Doctor of Pharmacy	93	83	92
Doctor of Philosophy	196	211	206
Doctor of Veterinary Medicine	52	57	59
	341	351	361
Master of Agriculture	4	4	5
Master of Agriculture Master of Arts	4 35	4 32	5 27
Master of Arts in Interdisciplinary Studies	19	20	13
Master of Arts Teaching	25	34	92
Master of Business Administration	70	81	81
Master of Business Administration and Accountancy	9	6	16
Master of Education	45	32	24
Master of Engineering	83	91	138
Master of Fine Arts	13	13	25
Master of Forestry	5	6	5
Master of Health Physics	13	9	10
Master of Natural Resources	15	14	15
Master of Public Health	47	59	53 24
Master of Public Policy Master of Science	26 425	34 431	412
Professional Science Master	425	5	412
	848	871	942
Bachelor of Arts			
College of Agricultural Sciences	2	2	2
College of Business	7	8	6
College of Earth, Ocean, and Atmospheric Sciences	3	1	-
College of Education	22	11	14
College of Engineering	8	5	3
College of Liberal Arts	401	365	358
College of Public Health and Human Sciences	3 4	1 7	2
College of Science	450	400	<u>6</u> 393
Bachelor of Fine Arts	400	400	555
College of Business	17	22	21
College of Liberal Arts	10	28	46
	27	50	67
Bachelor of Science			
College of Agricultural Sciences	452	452	480
College of Business	766	703	720
College of Earth, Ocean, and Atmospheric Sciences	110	107	114 32
College of Education College of Engineering	45 782	37 864	1,003
College of Forestry	175	181	1,003
College of Liberal Arts	489	548	542
College of Public Health and Human Sciences	779	796	892
College of Science	465	491	496
	4,063	4,179	4,444
Honors Bachelor of Arts			
College of Agricultural Sciences	-	4	2
College of Earth, Ocean, and Atmospheric Sciences	-	-	2
College of Engineering	1	2	-
College of Forestry College of Liberal Arts	16	- 19	15
College of Public Health and Human Sciences	-	19	-
College of Science	5	3	8
	22	29	28
Honors Bachelor of Fine Arts			
College of Business		1	-
	-	1	-
Honors Bachelor of Science	47	45	40
College of Agricultural Sciences College of Business	17 11	15 7	12 2
College of Earth, Ocean, and Atmospheric Sciences	1	3	2
College of Education	1	-	-
College of Engineering	38	50	46
College of Forestry	2	2	4
College of Liberal Arts	7	6	11
0	7	14	
College of Public Health and Human Sciences			13
College of Science	56	47	62
	140	144	152
Total Degrees Conferred	5,891	6,025	6,387

Number of Degrees							
	2013-14	2014-15	2015-16				
Bachelor	4,702	4,803	5,084				
Master	829	851	929				
M.A.I.S.	19	20	13				
First Professional	145	140	151				
Doctorate	196	211	210				
Total Degrees	5,891	6,025	6,387				
Number of Students							
	2013-14	2014-15	2015-16				
Student Receiving							
1 Degree	5,286	5,488	5,789				
2 Degrees	295	258	284				
3 Degrees	5	7	10				
Total Students	5,586	5,753	6,083				
Index			Dama				
A			Page				
Age							
By College / School By Degree Type							
By Gender							
By Major							
By Residency							
Certificates and Endors							
Grade Point Averages							
Highlights							
History of Degree Conferred10 International							
M.A.I.S Degrees							

U.S. Minorities.....

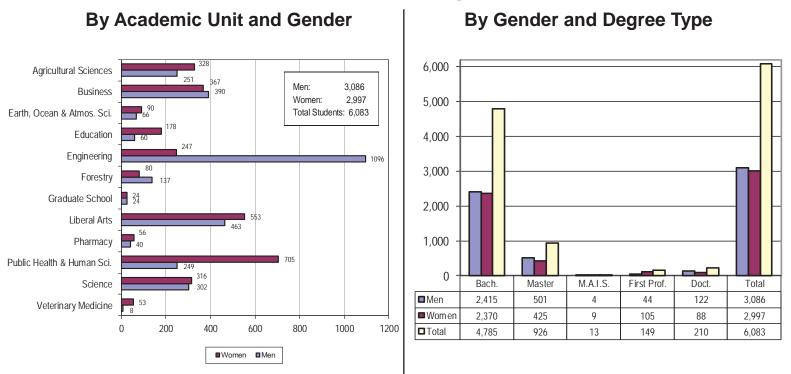




Degrees Conferred by Academic Unit and Degree Type

Duplicated headcount of students receiving more than one degree. Doctorate includes first professional degrees.

Number of Students graduated



First Degree only, unduplicated headcount.

Degrees Conferred to U.S. Minorities / International Students

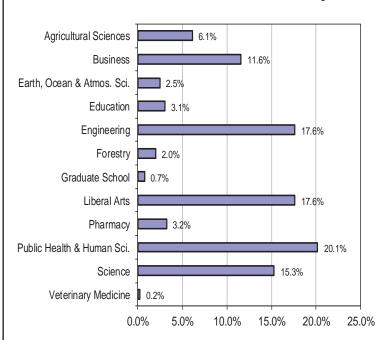
Degrees Awarded to U.S. Minorities by Academic Unit and Degree Type

					Two or		
College/School	American Indian	Asian/ Pac. Is.	Black	Hispanic	More Races	Total	
Agricultural Sciences	4	9	3	26	32	74	
•	-		-				
Business	4	45	6	47	38	140	
Earth, Ocean & Atmos. Sci.	-	4	2	11	13	30	
Education	-	10	4	17	6	37	
Engineering	4	109	7	56	37	213	
Forestry	1	5	1	9	8	24	
Graduate School	2	2	1	2	2	9	
Liberal Arts	6	35	18	99	55	213	
Pharmacy	1	30	-	3	5	39	
Public Health & Human Sci.	11	79	13	88	53	244	
Science	2	100	5	44	34	185	
Veterinary Medicine	-	1	-	1	1	3	
Bachelor	30	363	49	351	219	1,042	
Master	1	26	5	37	25	97	
M.A.I.S.	2	1	-	1	2	4	
First Professional	1	31	-	4	9	42	
Doctorate	1	8	6	10	5	26	
Total Minorities	35	429	60	403	260	1,211	
Percent of degrees awarded to U.S. minorities = 20%							

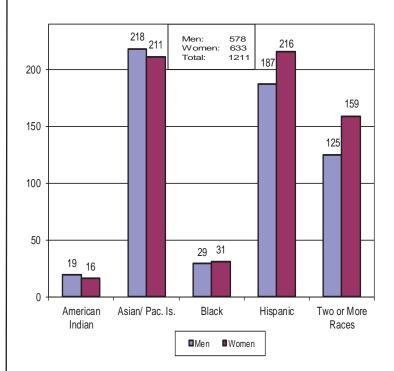
International Student Degrees by Academic Unit and Degree Type

				First		
College/School	Bachelor	Master	M.A.I.S P	Professional	Doctorate	Total
Agricultural Sciences	11	8	-	-	7	26
Business	87	64	-	-	-	151
Earth, Ocean & Atmos. Sci.	3	3	-	-	6	12
Education	-	1	-	-	1	2
Engineering	101	162	-	-	29	292
Forestry	1	5	-	-	4	10
Graduate School	-	1	-	-	-	2
Liberal Arts	28	9	-	-	-	37
Pharmacy	-	2	-	3	1	6
Public Health & Human Sci.	7	4	-	-	5	16
Science	20	9	-	-	14	43
Veterinary Medicine	-	-	-	-	-	-
Total	258	268	-	3	67	597
Percent of degrees awarded	to Internatio	nal Studen	ts = 10%			

Academic Unit Percent U.S. Minority



Degrees Awarded to U.S. Minorities by Gender



First Degree only, unduplicated headcount. Minority status is self-reported. International students are identified by citizenship code. Students with unknown visa type are not included in International counts.

Degrees Awarded by Major—Academic Year

COLLEGE/SCHOOL		MASTE		TOTAL
	BACH	WASTER		TOTAL
College of Agricultural Sciences				
Agricultural Business	22			22
Management	33	-	-	33
Agricultural Education	-	9	-	9
Agricultural Sciences	97	-	-	97
Animal Science	-	7	-	7
Animal Sciences	85	-	-	85
Applied Economics	-	6	4	10
Bioresource Research	10	-	-	10
Botany	11	-	-	11
Botany and Plant Pathology	-	4	4	8
Crop and Soil Science	13	-	-	13
Crop Science	-	6	1	7
Environmental Economics and				
Policy	14	-	-	14
Fisheries and Wildlife Sciences	96	-	-	96
Fisheries Science	-	5	7	12
Food Science and Technology	67	12	5	84
General Agriculture	2	-	-	2
Horticulture	47	6	-	53
International Studies	4	-	-	4
Rangeland Ecology and				
Management	-	3	-	3
Rangeland Sciences	9	-	-	9
Soil Science	-	7	-	7
Sustainability	8	-	-	8
Toxicology	-	1	3	4
Wildlife Science	-	8	2	10
TOTAL	496	74	26	596
College of Business				
Accountancy	77			77
Apparel Design		-	-	
Business Administration	33	- 81	-	33
Business Administration and	105	01	-	186
Accountancy		16		16
Business Information Systems	65	-		65
Design and Human Environment	-	2	1	3
Finance	121	-		121
Graphic Design	21			21
Innovation Management	9	-	-	9
Interior Design	9 20	-	-	9 20
International Studies		-	-	
	3	-	-	3
Management Marketing	94	-	-	94
Marketing	107	-	-	107
Merchandising Management Sustainability	90	-	-	90
-	4	-	-	4
TOTAL	749	99	1	849

			DOO	TOTAL
COLLEGE/SCHOOL	BACH	MASTER	DOC	TOTAL
College of Education			_	
Counseling	-	31	5	36
Education	46	14	21	81
Mathematics Education	-	10	1	11
Science Education	-	15	5	20
Teaching: Advanced Mathem Education	natics -	4	-	4
Teaching: Elementary Educa	ation -	39	-	39
Teaching: Integrated Science Education	9	17		17
Teaching: Language Arts				
Education	-	17	-	17
Teaching: Music Education	-	15	-	15
TOTAL	46	162	32	240
College of Earth, Ocean, a	nd Atmospheric S	Sciences		
Earth Sciences	36	-	-	36
Environmental Sciences	78	-	-	78
Geography		5	5	10
Geology	1	7	2	10
International Studies	2	-	-	2
Marine Resource Manageme	_	15	-	15
Ocean, Earth and Atmosphe				
Sciences	-	5	2	7
Oceanography	-	-	6	6
Sustainability	1	-	-	1
TOTAL	118	32	15	165
College of Engineering				
Biological and Ecological				
Engineering	-	2	1	3
Biological Engineering	37	-	-	37
Chemical Engineering	88	22	4	114
Civil Engineering	90	55	5	150
Computer Science	313	41	5	359
Construction Engineering				
Management	75	-	-	75
Ecological Engineering	20	-	-	20
Electrical and Computer	445	50	0	475
Engineering	115	52	8	175
Energy Systems Engineering		-	-	23
Environmental Engineering	19	12	-	31
Industrial Engineering	51	19	3	73
International Studies	2	-	-	2
Manufacturing Engineering	27	-	-	27
Materials Science	-	7	4	11

155

-

35

2

.

1,052

54

3

8

10

5

290

5

-

6

3

1

45

214

3

49

15

6

1,387

Mechanical Engineering

Radiation Health Physics

Medical Physics

Robotics

TOTAL

Nuclear Engineering

Graduation Summary 2015-16 • 5

OLLEGE/SCHOOL	BACH	MASTER	DOC	TOTAL
College of Forestry				
Forest Ecosystems and Society	-	13	1	14
Forest Engineering	17	1	1	19
Forest Management	14	-	-	14
Forest Operations Management	6	-	-	6
Forest Resources	-	-	1	1
Forest Science	-	-	2	2
Forestry	5	-	-	5
International Studies	3	-	-	3
Natural Resources	92	15	-	107
Recreation Resource Management	8	-	-	8
Renewable Materials	13	-	-	13
Sustainability	2	-	-	2
Sustainable Forest Management	-	7	1	8
Tourism and Outdoor Leadership	12	I	I	12
Wood Science	12	- 3	- 5	8
TOTAL	172	39 39	11	° 222
	172			222
Graduate School				
Applied Biotechnology	-	1	-	1
Comparative Health Sciences	-	-	1	1
Environmental Sciences	-	4	6	10
Interdisciplinary Studies	-	13	-	13
Molecular and Cellular Biology	-	-	2	2
Water Resources Engineering	-	8	2	10
Water Resources Policy and				
Management	-	4	-	4
TOTAL	-	36	12	48
College of Liberal Arts				
American Studies	3	-	-	3
Anthropology	69	-		69
Applied Anthropology	-	8	2	10
Applied Ethics	-	1	-	1
Applied Visual Arts	17	-		17
				17
		_	_	11
Art College Student Services	11	-	-	11
Art		- 16		11 16
Art College Student Services Administration Contemporary Hispanic Studies	11	- 16 2	-	
Art College Student Services Administration Contemporary Hispanic Studies Creative Writing	11			16
Art College Student Services Administration Contemporary Hispanic Studies Creative Writing	11	2		16 2
Art College Student Services Administration Contemporary Hispanic Studies Creative Writing Digital Communication Arts	11 - - -	2		16 2 25
Art College Student Services Administration Contemporary Hispanic Studies Creative Writing Digital Communication Arts Economics	11 - - 99	2	-	16 2 25 99
Art College Student Services Administration Contemporary Hispanic Studies Creative Writing Digital Communication Arts Economics English	11 - - 99 100	2 25 -		16 2 25 99 100
Art College Student Services Administration Contemporary Hispanic Studies Creative Writing Digital Communication Arts Economics English Ethnic Studies	11 - - 99 100 41	2 25 -	-	16 2 25 99 100 51
Art College Student Services Administration Contemporary Hispanic Studies Creative Writing Digital Communication Arts Economics English Ethnic Studies	11 - - 99 100 41 2	2 25 -		16 2 25 99 100 51 2
Art College Student Services Administration Contemporary Hispanic Studies Creative Writing Digital Communication Arts Economics English Ethnic Studies French	11 - - 99 100 41 2 5	2 25 -		16 2 25 99 100 51 2 5
Art College Student Services Administration Contemporary Hispanic Studies Creative Writing Digital Communication Arts Economics English Ethnic Studies French German	11 - - 99 100 41 2 5 2	2 25 -		16 2 25 99 100 51 2 5 2

COLLEGE/SCHOOL	BACH	MASTER	DOC	TOTAL
Liberal Studies	93	-	-	93
Music	15	-	-	15
Philosophy	5	-	-	5
Political Science	60	-	-	60
Psychology	193	-	-	193
Public Policy	-	24	1	25
Social Science	12	-	-	12
Sociology	94	-	-	94
Spanish	18	-	-	18
Speech Communication	62	-	-	62
Sustainability Women, Gender, and Sexuality	3	-	-	3
Studies	9	4		13
TOTAL	972	92	4	1,068
College of Pharmacy				.,
Pharmaceutical Sciences		2		2
Pharmacy	-	2	- 3	4
Pharmacy, Doctor of Pharmacy	-	I	3	4
(4-year)	-	-	92	92
TOTAL	-	3 -	95	98
College of Public Health and Huma Athletic Training	n Sciences 25	i -	-	25
Exercise and Sport Science	214	11	3	228
Human Development and Family Sciences	361	-	-	361
Human Development and Family Studies	-	2	7	9
International Studies	2			2
Kinesiology	54	2	2	58
Nutrition	43	-	1	45
Public Health	205	53	9	267
Sustainability	3	-	-	3
TOTAL	907	69	22	998
College of Science				
Biochemistry and Biophysics	23	-	1	24
BioHealth Sciences	86	-	-	86
Biology	134	-	-	134
Chemistry	54	7	12	73
General Science	32	-	-	32
International Studies	12	-	-	12
Mathematics	57	16	6	79
Microbiology	97	3	7	107
Physics	16	-	5	21
Statistics	-	17	2	19
Zoology	61	1	6	68
TOTAL	572	44	39	655
College of Veterinary Medicine				
Veterinary Medicine - DVM	-	-	59	59
Veterinary Science	-	2	-	2
TOTAL	-	2	59	61
TOTAL University	5,084	942	361	6,387

Master of Arts in Interdisciplinary Studies (M.A.I.S.) Degrees

Concentration	Number
Anthropology	1
Applied Economics	1
Art	1
English	2
Ethnic Studies	2
History	3
Human Development and Family Studies	2
Philosophy	2
Political Science	3
Psychology	8
Queer Studies	1
Sociology	1
Speech Communication	6
Women, Gender, and Sexuality Studies	6
Total	39
TOTAL NUMBER OF M.A.I.S. DEGREES AWARDED	13

Note: Each M.A.I.S. degree is comprised of three concentrations, one primary and two secondary. One concentration must be from the College of Liberal Arts.

ROTC Com	missions	i			
	2011-12	2012-13	2013-14	2014-15	2015-16
Air Force	10	11	13	6	8
Army	27	49	28	17	16
Navy/Marines	27	39	34	14	20
TOTAL	64	99	75	37	44
Source: ROTC	units.				

Certificates and Credentials Conferred

	Men	Women	Total
Certificate			
Applied Ethics	-	1	1
College and University Teaching	10	16	26
Fisheries Management	5	3	8
Food in Culture and Social Justice	-	5	5
Geographic Information Science	28	31	59
Gerontology	-	3	3
Marine Resource Management	-	1	1
Medical Humanities	10	28	38
Public Health	2	10	12
Sustainable Natural Resources	3	3	6
Urban Forestry	1	1	2
Water Conflict Management and Transformation	4	6	10
Wildlife Management	1	9	10
Total Certificate	64	117	181

Initial Licensures, and Endorsements Conferred

	Men	Women	Total
Individuals Receiving Initial Licensure at Multiple Subject Level (Unduplicated Headcount)	8	37	45
Area of Initial Licensure (Duplicated Total)			
Early Childhood Teacher Education	5	34	39
Elementary Education	8	33	41
Junior High/Middle School	-	1	1
Total	13	68	81
Individuals Receiving Initial Licensure in Single Subje	ct		
Advanced Mathematics	3	11	14
Agricultural Science and Technology	3	6	9
Biology Education	4	8	12
Business Education	1	-	1
Chemistry Education	1	1	2
Family and Consumer Science	-	1	1
Integrated Science Education	6	7	13
Language Arts Education	2	6	8
Social Science Education	4	5	9
Total	24	45	69
Specialized Endorsements			
Counseling, Track II	1	14	15
ESOL/Bilingual	6	25	31
Music Education	3	5	8
Physics Education	2	0	2
Reading	1	5	6
Total	13	49	62

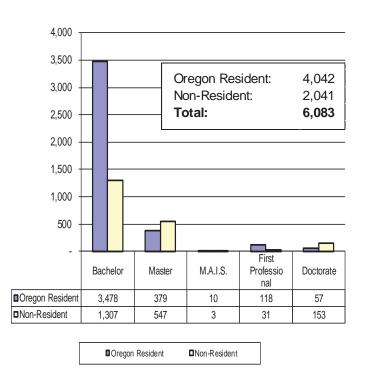
Degrees Conferred by Type and College

Degree		AGR	BUS	EOAS	ED	ENGR	FOR	GRAD	LA	PHARM	PHHS	SCI	VM	Total
BA	Bachelor of Arts	2	6	-	14	3	2	-	358	-	2	6		393
BFA	Bachelor of Fine Arts	-	21	-	-	-	-	-	46	-	-	-	-	67
BS	Bachelor of Science	480	720	114	32	1,003	165	-	542	-	892	496	-	4,444
HBA	Honors Bachelor of Arts	2	-	2	-	-	1	-	15	-	-	8	-	28
HBFA	Honors Bachelor of Fine Arts	-	-	-	-	-	-	-	-	-	-	-	-	-
HBS	Honors Bachelor of Science	12	2	2	-	46	4	-	11	-	13	62	-	152
EDM	Master of Education	-	-	-	14	-	-	-	10	-	-	-	-	24
MA	Master of Arts	-	1	-	-	-	-	-	26	-	-	-	-	27
MAG	Master of Agriculture	5	-	-	-	-	-	-	-	-	-	-	-	5
MAT	Master of Arts Teaching	-	-	-	92		-		-		-	-	-	92
MBA	Master of Business Administration	-	81	-	-	-	-	-	-	-	-	-	-	81
MBAA	Master of Business Administration and Accountancy	-	16	-	-	-	-	-	-	-	-	-	-	16
MENG	Master of Engineering	-	-	-	-	138	-	-	-	-	-	-	-	138
MF	Master of Forestry	-	-	-	-	-	5	-	-	-	-	-	-	5
MFA	Master of Fine Arts	-	-	-	-	-	-	-	25	-	-	-	-	25
MHP	Master of Health Physics	-	-	-	-	10	-	-	-	-	-	-	-	10
MNR	Master of Natural Resources	-	-	-	-	-	15	-	-	-	-	-	-	15
MPH	Master of Public Health	-	-	-			-		-		53	-	-	53
MPP	Master of Public Policy	-	-	-			-		24		-	-	-	24
MS	Master of Science	69	1	32	56	142	19	21	7	3	16	44	2	412
PSM	Professional Science Master	-	-	-			-	2	-		-	-	-	2
MAIS	Master of Arts in Interdisciplinary Studies	-	-	-	-	-	-	13	-	-		-	-	13
D PHAR	Doctor of Pharmacy	-	-	-	-	-	-	-	-	92		-	-	92
DVM	Doctor of Veterinary Medicine	-	-	-	-	-	-	-	-	-		-	59	59
TOTAL		596	849	165	240	1,387	222	48	1,068	98	998	- 655	- 61	6,387

Average Age of Graduates

				First	
College/School	Bachelor	Master	M.A.I.S PI	rofessional	Doctorate
AGR	26.7	28.5			31.9
BUS	24.5	29.4			34.7
EOAS	28.9	28.8		-	36.7
ED	24.4	31.5		-	46.2
ENGR	25.9	27.6		-	32.5
FOR	28.1	33.1			39.2
GRAD	-	28.1	34.2	-	34.9
LA	26.4	31.7		-	45.1
PHARM	-	29.0		28.4	31.9
PHHS	25.0	29.6		-	36.5
SCI	23.6	27.4		-	31.2
VM	-	37.4		30.0	-
All	25.6	29.4	34.2	29.1	35.7

Residency of Graduates



First Degree only, unduplicated headcount.

Headcount of Students Awarded a Degree By College/School

		Bachelor			Master			Doctorate		AII	
College/School	# of Students	% of Total for College	% of Total Bach. Deg. for Univ.	# of Students	% of Total % of Total for Mast. Deg. for College Univ.	% of Total Mast. Deg. for Univ.	# of Students	% of Total for College	% of Total Doct. Deg. for Univ.	Total Students	%
Agricultural Sciences	481	83.1	10.1	72	12.4	7.7	26	4.5	7.2	579	9.5
Business	657	86.8	13.7	66	13.1	10.5	-	0.1	0.3	757	12.4
Earth, Ocean, and Atmospheric Sciences	109	69.9	2.3	32	20.5	3.4	15	9.6	4.2	156	2.6
Education	45	18.9	0.9	161	67.6	17.1	32	13.4	8.9	238	3.9
Engineering	1008	75.1	21.1	290	21.6	30.9	45	3.4	12.5	1343	22.1
Forestry	167	77.0	3.5	39	18.0	4.2	11	5.1	3.1	217	3.6
Graduate School*	0	0.0	0.0	36	75.0	3.8	12	25.0	3.3	48	0.8
Liberal Arts	920	90.6	19.2	92	9.1	9.8	4	0.4	1.1	1016	16.7
Pharmacy**	0	0.0	0.0	ю	3.1	0.3	93	96.9	25.9	96	1.6
Public Health and Human Sciences	863	90.5	18.0	69	7.2	7.3	22	2.3	6.1	954	15.7
Science	535	86.6	11.2	44	7.1	4.7	39	6.3	10.9	618	10.2
Veterinary Medicine***	0	0.0	0.0	2	3.3	0.2	59	96.7	16.4	61	1.0
TOTAL	4,785	78.7	100.0	939	15.4	100.0	359	5.9	100.0	6,083	100.0

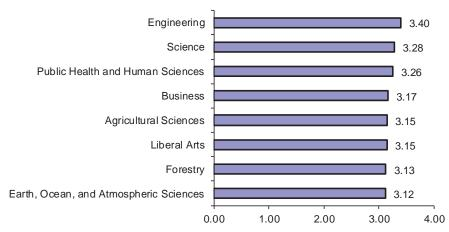
First degree only, unduplicated headcount.

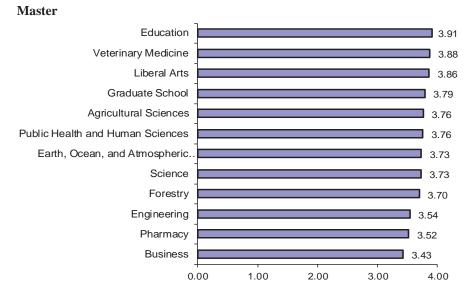
*Masters in Graduate School include students receiving M.A.I.S. degrees. **Doctorates in Pharmacy include Pharm D. First Professional degrees.

***Doctorate in Veterinary Medicine include D.V.M. First Professional degrees.

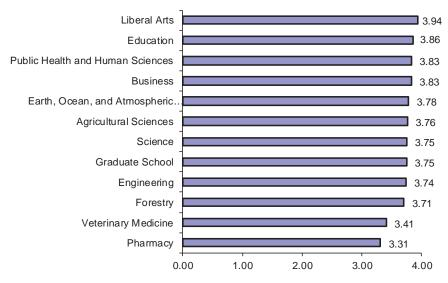
Grade Point Average of Graduates

Bachelor





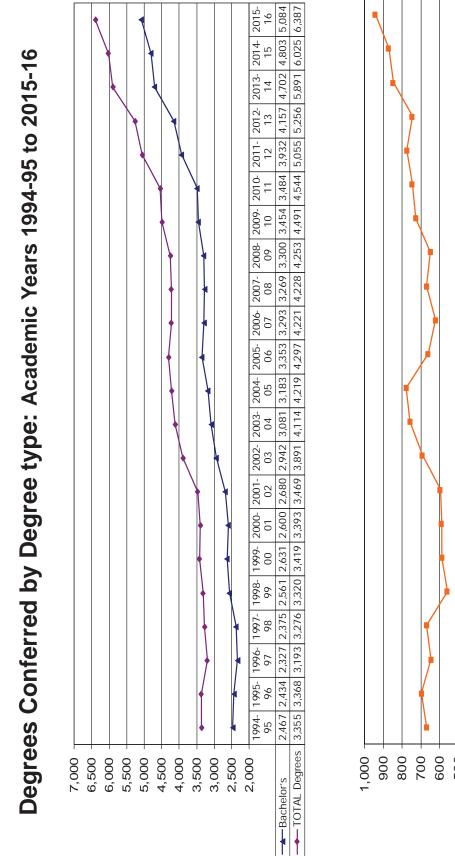
Doctorate and First Professional

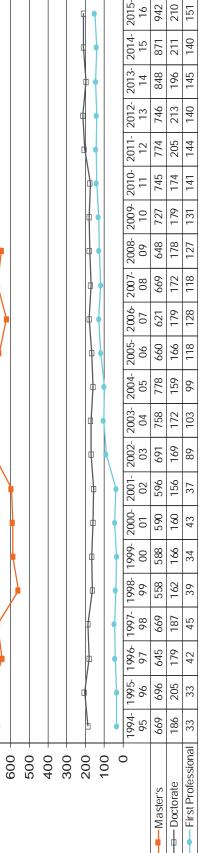


Grade Po by Degree	е Туре	,-
and Gend	er	
	2015	201
Bachelor		
Men	3.18	3.2
Women	3.25	3.2
ALL	3.21	3.2
Master		
Men	3.66	3.6
Women	3.77	3.7
ALL	3.72	3.6
M.A.I.S.		
Men	3.63	3.7
Women	3.78	3.7
ALL	3.72	3.7
First Profess	sional	
Men	3.42	3.2
Women	3.33	3.3
ALL	3.36	3.3
Doctorate		
Men	3.76	3.7
Women	3.80	3.8
ALL	3.78	3.7
All Graduate	s	
Men	3.28	3.2
Women	3.35	3.3
ALL	3.31	3.3

٦

Graduation Summary 2015-16 • 10





Note: The number of First Professional degrees awarded between 1994–95 and 1995–96 is for Doctor of Veterinary Medicine only. From 1996–97 to present, the First Professional degrees include both the DVM and Doctor of Pharmacy degrees

Highlights

The number of degrees awarded during the 2015-16 academic year was 6,387. In all, OSU has awarded 237,619 degrees through 147 annual commencements.

Oregon State

UNIVERSITY

 Compared to 2014-15, the total number of degrees awarded increased by 6.%. The number of Bachelor degrees increased by 5.9%; First Professional degrees increased by 7.9%; Masters degrees increased by 8.2%; and Doctoral degrees decreased by -.5%.

10 students received three degrees; and 284 students received two degrees.

The College of Engineering awarded the largest number of degrees (1387) when compared to the other academic units.

The average age for Bachelor, Master, M.A.I.S, First Professional, and Doctorate degree recipients was 25.6, 29.4, 34.2, 29.1, and 35.7, respectively.

The College of Public Health and Human Sciences had the largest percentage of U.S. minority graduates: 20.1%.

The number of U.S. minority graduates was 1211 or 20% of all graduates in 2015-16. More U.S. minority women (633) than men (578) earned degrees in 2015-16 at OSU.

■ 66.4% of the graduates were Oregon residents; 33.6% of the graduates were non-residents.

The grade point average (GPA) for students receiving Bachelor, Master, M.A.I.S, First Professional, and Doctorate degrees was 3.24, 3.69, 3.77, 3.34, and 3.78, respectively.

Top Five Majors by Degree Type:

Bachelor's Human Development and Family Sciences Computer Science Exercise and Sport Science* Public Health Psychology *Includes Kinesiology					
Master's Business Administration Civil Engineering Mechanical Engineering Public Health Electrical and Computer Engineering	81 55 54 53 52				
Doctorate Education Chemistry Public Health Electrical and Computer Engineering Microbiology Fisheries Science Human Development and Family Studies	21 12 9 8 7 7 7				



147th Commencement

Office of Institutional Research • 500 Kerr Administration Building • 541-737-9600