Oregon State

Graduation Summary 2010-2011



Office of Institutional Research • No. 23, October 2011

http://oregonstate.edu/admin/aa/ir/retention-degree-graduation-reports

This annual Graduation Summary provides statistical information about OSU students who received degrees and certificates during Summer, Fall, Winter, and Spring. We encourage quality and use of this publication. If you desire degree information in a form not provided in this

Degrees Conferred by Degree Type 2008-2009 2009-2010 2010-2011	summary report, please contact the Office of I			
Doctor of Philosophy	Degrees Conferre			
Doctor of Philosophy	Doctor of Education	3	2	-
Doctor of Veterinary Medicine				92
Master of Agriculture 7 3 2 Master of Arts in Interdisciplinary Studies 22 15 20 Master of Arts Teaching 55 82 88 Master of Business Administration 52 54 50 Master of Business and Engineering 2 2 6 Master of Education 44 53 46 Master of Education 44 53 46 Master of Education 44 53 46 Master of Engineering 25 30 41 Master of Fine Arts 12 10 9 Master of Health Physics 5 14 12 Master of Health Physics 5 14 12 Master of Public Health 30 33 3 Master of Ocean Engineering 3 1 4 Master of Public Health 30 33 34 Master of Science 364 390 395 College of Agricultural Sciences 1 - - <td>•</td> <td>175</td> <td>177</td> <td>174</td>	•	175	177	174
Master of Agriculture 7 3 2 Master of Arts in Interdisciplinary Studies 22 15 20 Master of Arts in Interdisciplinary Studies 22 15 20 Master of Arts Feaching 55 82 88 Master of Business Administration 52 54 50 Master of Business Administration 44 53 46 Master of Education 44 53 46 Master of Education 44 53 46 Master of Engineering 25 30 41 Master of Forestry 2 3 3 Master of Forestry 2 3 3 Master of Natural Resources - - 1 Master of Public Polity 9 22 16 Master of Public Pealth 30 33 34 Master of Public Pealth 30 33 34 Master of Public Pealth 30 33 34 Master of Public Pealth 30 33	Doctor of Veterinary Medicine			49_
Master of Arts 16 15 18 Master of Arts in Interdisciplinary Studies 22 15 20 Master of Arts Teaching 55 82 88 Master of Business Administration 52 54 50 Master of Education 44 53 46 Master of Engineering 25 30 41 Master of Engineering 25 30 41 Master of Forestry 2 3 3 Master of Forestry 2 3 3 Master of Forestry 2 3 3 Master of Natural Resources - - 1 Master of Natural Resources - - 1 Master of Public Policy 9 22 16 Master of Public Policy 9 2 16 Master of Public Policy 9 9 2 16 Master of Public Policy 9 9 2 16 Master of Public Policy 9 3 5<		305	310	315
Master of Arts in Interdisciplinary Studies 22 15 20 Master of Business Administration 52 54 50 Master of Business administration 52 54 50 Master of Business and Engineering 2 2 6 Master of Engineering 25 30 41 Master of Engineering 25 30 41 Master of Fine Arts 12 10 9 Master of Health Physics 5 14 12 Master of Health Physics 5 14 12 Master of Ocean Engineering 3 1 4 Master of Public Health 30 33 34 Master of Public Health 30 33 34 Master of Science 364 390 395 Bachelor of Arts 648 727 745 Bachelor of Agricultural Sciences 1 - - - College of Education 16 16 12 2 College of Forestry				
Master of Arts Teaching 55 82 88 Master of Business Administration 52 54 50 Master of Business and Engineering 2 2 6 Master of Education 44 53 46 Master of Engineering 25 30 41 Master of Fine Arts 12 10 9 Master of Forestry 2 3 3 Master of Posenty 2 3 3 Master of Public Policy 5 14 12 Master of Ocean Engineering 3 1 4 Master of Public Policy 9 22 16 Master of Science 364 390 395 Master of Public Policy 9 9 22 16 Master of Public Policy 9 9 22 16 Master of Public Policy 9 9 22 16 Master of Public Policy 9 3 5 2 College of Business 28				
Master of Business Administration 52 54 50 Master of Education 44 53 46 Master of Education 44 53 46 Master of Engineering 25 30 41 Master of Fine Arts 12 10 9 Master of Froestry 2 3 3 3 Master of Health Physics 5 14 12 Master of Health Physics 5 14 12 Master of Ocean Engineering 3 1 4 Master of Public Health 30 33 34 Master of Public Health 30 33 34 Master of Science 364 390 395 Master of Science 364 390 395 Bachelor of Arts 20 648 72 745 Bachelor of Arts 20 364 390 395 College of Education 16 16 16 29 College of Education 16				
Master of Business and Engineering 2 2 8 Master of Education 44 53 46 Master of Fine Arts 12 10 9 Master of Forestry 2 3 3 Master of Porestry 2 3 3 Master of Porestry 2 3 3 Master of Public Pelath 30 33 1 4 Master of Public Pelath 30 33 34 4 Master of Public Pelath 30 33 34 4 Master of Science 364 390 395 395 Bachelor of Arts 8 2 16 1 2 1 1 2 1 <t< td=""><td>J .</td><td></td><td></td><td></td></t<>	J .			
Master of Engineering 25 30 41 Master of Forestry 2 3 3 Master of Forestry 2 3 3 Master of Forestry 2 3 3 Master of Public Pleath 30 3 1 4 Master of Public Policy 9 22 16 Master of Dublic Policy 9 22 16 Master of Science 364 390 395 Eachelor of Arts				
Master of Fine Arts 12 10 9 Master of Forestry 2 3 3 Master of Health Physics 5 14 12 Master of Natural Resources - - - Master of Public Health 30 33 34 Master of Public Policy 9 22 16 Master of Science 364 390 395 Bachelor of Arts 648 727 745 Bachelor of Arts College of Agricultural Sciences 1 - - College of Business 28 16 11 - College of Engineering 3 5 2 2 College of Forestry - - - - - College of Forestry -	9 9	44	53	46
Master of Forestry 2 3 3 Master of Health Physics 5 14 12 Master of Natural Resources - - 1 Master of Coean Engineering 3 1 4 Master of Public Health 30 33 34 Master of Science 364 390 395 Bachelor of Arts College of Agricultural Sciences 1 - - College of Education 16 16 29 - College of Engineering 3 5 2 2 College of Engineering 3 5 2 2 College of Engineering 3 5 2 2 College of Engineering 302 357 352 2 College of Figer Arts 56 49 48 48	Master of Engineering	25	30	41
Master of Health Physics 5 14 12 Master of Natural Resources - - 1 Master of Public Health 30 33 34 Master of Public Policy 9 22 16 Master of Science 364 390 395 Master of Science 364 390 395 Master of Science 364 390 395 Bachelor of Arts College of Education 1 - - College of Business 28 16 11 16 16 29 College of Education 16 16 29 20 16 16 29 College of Forestry -				
Master of Natural Resources - - 1 Master of Coean Engineering 3 1 4 Master of Public Health 30 33 34 Master of Public Policy 9 22 16 Master of Science 364 390 395 Bachelor of Arts - - - College of Agricultural Sciences 1 - - College of Education 16 16 29 College of Education 16 16 29 College of Forestry - - - College of Forestry - - - College of Fublic Health and Human Sciences 1 4 2 College of Science 7 1 4 2 College of Liberal Arts 56 49 48 Bachelor of Science 250 268 249 College of Agricultural Sciences 250 268 249 College of Education 47 40 39	•			
Master of Ocean Engineering 3 1 4 Master of Public Health 30 33 34 Master of Subic Policy 9 22 16 Master of Science 364 390 395 Bachelor of Arts College of Agricultural Sciences 1 - - College of Business 28 16 11 - College of Education 16 16 16 29 College of Education 16 16 22 2 College of Engineering 3 5 2 2 College of Forestry -	•			
Master of Public Policy 9 22 16 Master of Science 364 390 395 Bachelor of Arts College of Agricultural Sciences 1 - - College of Business 28 16 11 College of Education 16 16 29 College of Engineering 3 5 2 College of Engineering 3 5 2 College of Forestry - - - College of Public Health and Human Sciences 1 4 2 College of Engineering 302 357 352 College of Science 7 1 4 2 College of Science 7 1 4 2 College of Engineering 56 49 48 Bachelor of Science 250 268 249 College of Agricultural Sciences 250 268 249 College of Business 481 484 493 College of Forestry 13				
Master of Public Policy 9 22 16 Master of Science 364 390 395 Bachelor of Arts College of Agricultural Sciences 1 - - College of Business 28 16 11 College of Education 16 16 29 College of Engineering 3 5 2 2 2 College of Forestry - - - - - - College of Liberal Arts 302 357 352 2 20lege of Liberal Arts 302 357 352 2 20lege of Liberal Arts 302 357 352 20lege of Diplose of College of College of College of College of College of College of Agricultural Sciences 4 2 2 400 48 <				
Master of Science 364 390 395 Bachelor of Arts 648 727 745 College of Agricultural Sciences 1 - - College of Business 28 16 11 College of Education 16 16 29 College of Education 16 16 29 College of Engineering 3 5 2 College of Forestry - - - College of Fublic Health and Human Sciences 1 4 2 College of Ebusinea 7 1 4 2 College of Science 7 1 4 2 College of Liberal Arts 56 49 48 Bachelor of Science 250 268 249 College of Agricultural Sciences 250 268 249 College of Agricultural Sciences 250 268 249 College of Education 47 40 39 College of Engineering 502 526<				
Bachelor of Arts	•			
College of Agricultural Sciences 1 - <		648	727	745
College of Business 28 16 11 College of Education 16 16 29 College of Engineering 3 5 2 College of Forestry - - - College of Liberal Arts 302 357 352 College of Public Health and Human Sciences 1 4 2 College of Public Health and Human Sciences 7 1 4 College of Science 7 1 4 2 College of Liberal Arts 56 49 48 Bachelor of Science 256 49 48 Bachelor of Science 256 49 48 Bachelor of Science 250 268 249 College of Agricultural Sciences 250 268 249 College of Education 47 40 39 College of Engineering 502 526 555 College of Engineering 502 526 555 College of Public Health and Human Sciences 606 <td></td> <td>1</td> <td>_</td> <td>_</td>		1	_	_
College of Education 16 16 29 College of Engineering 3 5 2 College of Forestry - - - College of Liberal Arts 302 357 352 College of Public Health and Human Sciences 1 4 2 College of Science 7 1 4 College of Liberal Arts 56 49 48 Bachelor of Science 250 268 249 College of Agricultural Sciences 250 268 249 College of Business 481 484 493 College of Business 481 484 493 College of Education 47 40 39 College of Engineering 502 526 555 College of Engineering 502 526 555 College of Forestry 131 136 170 College of Public Health and Human Sciences 606 613 638 College of Agricultural Sciences 1 - <td></td> <td></td> <td>16</td> <td>11</td>			16	11
College of Forestry -	•	16	16	29
College of Liberal Arts 302 357 352 College of Public Health and Human Sciences 1 4 2 College of Science 7 1 4 358 399 400 Bachelor of Fine Arts 56 49 48 College of Liberal Arts 56 49 48 Bachelor of Science 250 268 249 College of Agricultural Sciences 250 268 249 College of Business 481 484 493 College of Education 47 40 39 College of Education 47 40 39 College of Forestry 131 136 170 College of Forestry 131 136 170 College of Public Health and Human Sciences 606 613 638 College of Science 422 469 446 Application Arts 1 - - - - College of Engineering 1 1 1<	College of Engineering	3	5	2
College of Public Health and Human Sciences 1 4 2 College of Science 7 1 4 Bachelor of Fine Arts 358 399 400 Bachelor of Fine Arts 56 49 48 College of Liberal Arts 56 49 48 Bachelor of Science 250 268 249 College of Agricultural Sciences 250 268 249 College of Business 481 484 493 College of Education 47 40 39 College of Education 47 40 39 College of Forestry 131 136 170 College of Forestry 311 136 170 College of Public Health and Human Sciences 606 613 638 College of Science 422 469 446 Lollege of Agricultural Sciences 1 - - College of Business 1 - - College of Liberal Arts 8 14			-	-
College of Science 7 1 4 Bachelor of Fine Arts 56 49 48 College of Liberal Arts 56 49 48 Bachelor of Science 56 49 48 Bachelor of Science 250 268 249 College of Agricultural Sciences 250 268 249 College of Education 47 40 39 College of Engineering 502 526 555 College of Forestry 131 136 170 College of Liberal Arts 342 365 362 College of Public Health and Human Sciences 606 613 638 College of Science 422 469 446 2,781 2,901 2,952 Honors Baccalaureate in Arts 7 1 1 1 College of Engineering 1 - - - College of Engineering 1 1 1 - College of Public Health and Human Sciences 1 <td>•</td> <td></td> <td></td> <td></td>	•			
Bachelor of Fine Arts	•			
Bachelor of Fine Arts	College of Science			
College of Liberal Arts 56 49 48 Bachelor of Science 56 49 48 College of Agricultural Sciences 250 268 249 College of Business 481 484 493 College of Education 47 40 39 College of Engineering 502 526 555 College of Forestry 131 136 170 College of Liberal Arts 342 365 362 College of Public Health and Human Sciences 606 613 638 College of Public Health and Human Sciences 1 - - College of Agricultural Sciences 1 - - - College of Engineering 1 1 - - - College of Engineering 1 1 - <td< td=""><td>Bachelor of Fine Arts</td><td>000</td><td>000</td><td>400</td></td<>	Bachelor of Fine Arts	000	000	400
Bachelor of Science	College of Liberal Arts	56	49	48
College of Agricultural Sciences 250 268 249 College of Business 481 484 493 College of Education 47 40 39 College of Engineering 502 526 555 College of Forestry 131 136 170 College of Liberal Arts 342 365 362 College of Public Health and Human Sciences 606 613 638 College of Science 422 469 446 Express 1 - - - Honors Baccalaureate in Arts 1 - - - - College of Agricultural Sciences 1 - <		56	49	48
College of Business 481 484 493 College of Education 47 40 39 College of Engineering 502 526 555 College of Forestry 131 136 170 College of Liberal Arts 342 365 362 College of Public Health and Human Sciences 606 613 638 College of Science 422 469 446 Lonors Baccalaureate in Arts 2,901 2,952 Honors Baccalaureate in Arts 1 - - College of Agricultural Sciences 1 - - - College of Engineering 1 1 1 - - College of Engineering 1 1 1 - - College of Public Health and Human Sciences 1 1 - - College of Science 4 1 6 - College of Liberal Arts 1 1 1 1 Honors Baccalaureate in Science 3 <td></td> <td>250</td> <td>000</td> <td>0.40</td>		250	000	0.40
College of Education 47 40 39 College of Engineering 502 526 555 College of Forestry 131 136 170 College of Liberal Arts 342 365 362 College of Public Health and Human Sciences 606 613 638 College of Science 422 469 446 College of Science 422 469 446 Expression of Science 1 - - College of Agricultural Sciences 1 - - - College of Business 1 -				
College of Engineering 502 526 555 College of Forestry 131 136 170 College of Liberal Arts 342 365 362 College of Public Health and Human Sciences 606 613 638 College of Science 422 469 446 Experiment of College of Agricultural Sciences 1 - - College of Agricultural Sciences 1 - - - College of Business 1 - 1 - - - College of Engineering 1	•			
College of Forestry 131 136 170 College of Liberal Arts 342 365 362 College of Public Health and Human Sciences 606 613 638 College of Science 422 469 446 Lollege of Science 422 469 446 Lollege of Agricultural Sciences 1 - - College of Agricultural Sciences 1 - - College of Engineering 1 1 1 1 College of Liberal Arts 8 14 13 1 - - 1 - - 1 - - - 1 - </td <td>ů .</td> <td></td> <td></td> <td></td>	ů .			
College of Public Health and Human Sciences 606 613 638 College of Science 422 469 446 2,781 2,901 2,952 Honors Baccalaureate in Arts Total College of Agricultural Sciences 1 - - College of Business 1 - 1 - 1 College of Engineering 1 1 1 1 1 1 1 1 1 1 1 1 1 1 1 1 1 1 1 - College of Public Health and Human Sciences 1 1 1 - - 1 - - 1 1 - - 2 1 - - - 1 -		131	136	
College of Science 422 (2,781) 469 (2,952) Honors Baccalaureate in Arts 2,952 College of Agricultural Sciences 1 - - College of Business 1 - 1 College of Engineering 1 1 1 College of Liberal Arts 8 14 13 College of Public Health and Human Sciences 1 1 - College of Science 4 1 6 Honors Baccalaureate in Fine Arts 1 1 1 College of Liberal Arts 1 1 1 Honors Baccalaureate in Science 3 6 5 College of Agricultural Sciences 3 6 5 College of Business 6 6 3 College of Education 1 - - College of Engineering 30 30 23 College of Forestry 1 2 1 College of Forestry 1 2 2 College of Science	College of Liberal Arts	342	365	362
College of Agricultural Sciences	College of Public Health and Human Sciences	606	613	638
Honors Baccalaureate in Arts College of Agricultural Sciences 1	College of Science			
College of Agricultural Sciences 1 - - College of Business 1 - 1 College of Engineering 1 1 1 College of Liberal Arts 8 14 13 College of Public Health and Human Sciences 1 1 - College of Science 4 1 6 Honors Baccalaureate in Fine Arts 1 1 1 1 College of Liberal Arts 1 1 1 1 1 Honors Baccalaureate in Science 3 6 5 5 5 College of Agricultural Sciences 3 6 5 5 College of Business 6 6 3 3 College of Education 1 -	Honors Raccalaureate in Arts	2,781	2,901	2,952
College of Engineering 1 1 1 College of Liberal Arts 8 14 13 College of Public Health and Human Sciences 1 1 1 College of Science 4 1 6 Honors Baccalaureate in Fine Arts 1 1 1 College of Liberal Arts 1 1 1 1 Honors Baccalaureate in Science 3 6 5 College of Agricultural Sciences 3 6 5 College of Business 6 6 3 College of Education 1 - - College of Engineering 30 30 23 College of Forestry 1 2 1 College of Liberal Arts 6 2 2 2 College of Public Health and Human Sciences 5 8 5 College of Science 36 33 23		1	-	-
College of Engineering 1 1 1 College of Liberal Arts 8 14 13 College of Public Health and Human Sciences 1 1 1 College of Science 4 1 6 Honors Baccalaureate in Fine Arts 1 1 1 College of Liberal Arts 1 1 1 1 Honors Baccalaureate in Science 3 6 5 College of Agricultural Sciences 3 6 5 College of Business 6 6 3 College of Education 1 - - College of Engineering 30 30 23 College of Forestry 1 2 1 College of Liberal Arts 6 2 2 2 College of Public Health and Human Sciences 5 8 5 College of Science 36 33 23		1	-	1
College of Public Health and Human Sciences 1 1 - College of Science 4 1 6 Honors Baccalaureate in Fine Arts 16 17 21 Honors Baccalaureate in Fine Arts 1 1 1 1 College of Liberal Arts 1 1 1 1 Honors Baccalaureate in Science 3 6 5 5 College of Agricultural Sciences 3 6 5 5 College of Business 6 6 6 3 3 College of Education 1 -		1	1	1
College of Science 4 1 6 Honors Baccalaureate in Fine Arts 1 1 1 College of Liberal Arts 1 1 1 1 Honors Baccalaureate in Science 3 6 5 5 5 College of Agricultural Sciences 3 6 5 5 College of Business 6 6 3 3 6 3 College of Education 1 - - - - College of Engineering 30 30 23 College of Forestry 1 2 1 1 College of Engineering 1 2 1 1 College of Engineering 30 30 23 College of Forestry 1 2 1 1 2 1 1 2 1 1 2 2 2 2 2 2 2 2 2 2 2 2 2 2 2 2 3 3 23 3 3 23 3 <td< td=""><td>•</td><td></td><td></td><td>13</td></td<>	•			13
Honors Baccalaureate in Fine Arts 1				-
College of Liberal Arts 1 1 1 1 Honors Baccalaureate in Science 3 6 5 College of Agricultural Sciences 3 6 5 College of Business 6 6 3 College of Education 1 - - College of Engineering 30 30 23 College of Forestry 1 2 1 College of Liberal Arts 6 2 2 College of Public Health and Human Sciences 5 8 5 College of Science 36 33 23 88 87 62	College of Science			
1	Honors Baccalaureate in Fine Arts			
College of Agricultural Sciences 3 6 5 College of Business 6 6 3 College of Education 1 - - College of Engineering 30 30 23 College of Forestry 1 2 1 College of Liberal Arts 6 2 2 College of Public Health and Human Sciences 5 8 5 College of Science 36 33 23 88 87 62	College of Liberal Arts	1	1	
College of Business 6 6 3 College of Education 1 - - College of Engineering 30 30 23 College of Forestry 1 2 1 College of Liberal Arts 6 2 2 College of Public Health and Human Sciences 5 8 5 College of Science 36 33 23 88 87 62	Honors Baccalaureate in Science	ı	ſ	'
College of Education 1 - - College of Engineering 30 30 23 College of Forestry 1 2 1 College of Liberal Arts 6 2 2 College of Public Health and Human Sciences 5 8 5 College of Science 36 33 23 88 87 62		3	6	5
College of Engineering 30 30 23 College of Forestry 1 2 1 College of Liberal Arts 6 2 2 College of Public Health and Human Sciences 5 8 5 College of Science 36 33 23 88 87 62	•	6	6	3
College of Forestry 1 2 1 College of Liberal Arts 6 2 2 College of Public Health and Human Sciences 5 8 5 College of Science 36 33 23 88 87 62			-	-
College of Liberal Arts 6 2 2 College of Public Health and Human Sciences 5 8 5 College of Science 36 33 23 88 87 62				
College of Public Health and Human Sciences 5 8 5 College of Science 36 33 23 88 87 62				
College of Science 36 33 23 88 87 62				
88 87 62	=			
Total Degrees Conferred 4,253 4,491 4,544	-9			
	Total Degrees Conferred	4,253	4,491	4,544

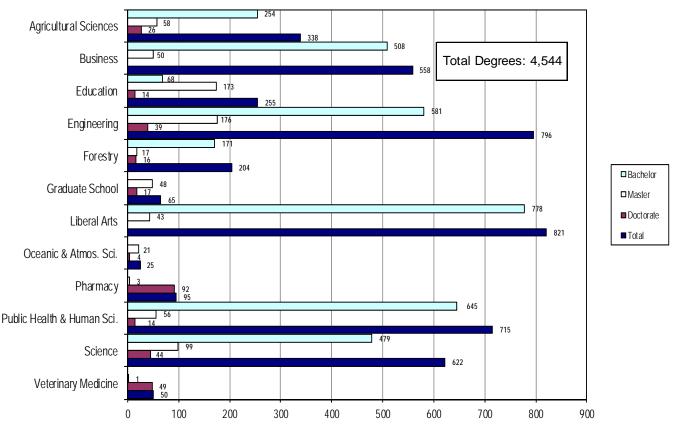
Numbe	r of Deg	grees	
	2008-09	2009-10	2010-11
Bachelor	3,300	3,454	3,484
Master	626	712	725
M.A.I.S.	22	15	20
First Professional	127	131	141
Doctorate	178	179	174
Total Degrees	4,253	4,491	4,544
Numbei	r of Stu	dents	

2008-09 2009-10 2010-11 Student Receiving 1 Degree 3,896 4,109 4,167 2 Degrees 174 182 181 3 Degrees 6 5 4,073 4,297 **Total Students** 4,353

Index
Page
Age7
By College / School2-5, 7-9
By Degree Type1– 5, 7–10
By Gender2–3, 7, 9
By Major4–5
By Residency7
Certificates and Endorsements6
Grade Point Averages9
Highlights12
History of Degree Conferred10
M.A.I.S Degrees6
ROTC Commissions6
U.S. Minorities3



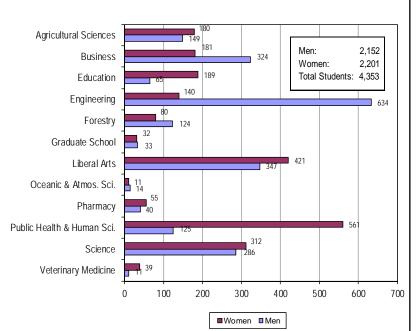
Degrees Conferred by Academic Unit and Degree Type



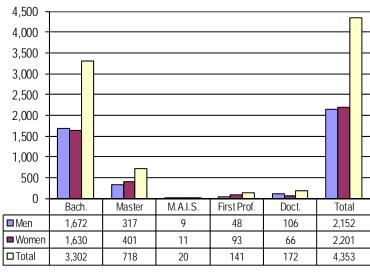
Duplicated headcount of students receiving more than one degree. Doctorate includes first professional degrees.

Number of Students graduated

By Academic Unit and Gender



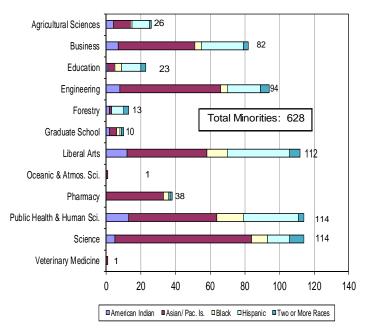
By Gender and Degree Type



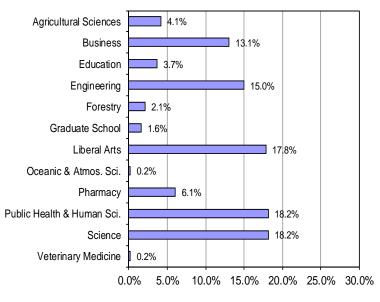


Degrees Conferred—U.S. Minorities By Academic Unit

Number of U.S. Minorities



Percentage of Total U.S. Minority Graduates

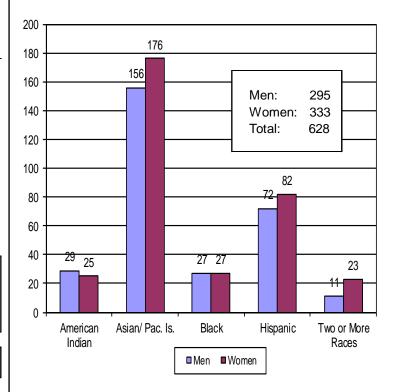


First Degree only, unduplicated headcount. Note: Minority status is self-reported.

Degrees Awarded to U.S. Minorities by Academic Unit and Degree Type

					Two or	
	American	Asian/			More	
College/School	Indian	Pac. Is.	Black	Hispanic	Races	Total
Agricultural Sciences	4	10	1	10	1	26
Business	7	44	4	24	3	82
Education	1	4	4	11	3	23
Engineering	8	58	4	19	5	94
Forestry	2	1	-	7	3	13
Graduate School	2	4	2	1	1	10
Liberal Arts	12	46	12	36	6	112
Oceanic & Atmos. Sci.	-	1	-	-	-	1
Pharmacy	-	33	3	1	1	38
Public Health & Human Sci.	13	51	15	32	3	114
Science	5	79	9	13	8	114
Veterinary Medicine	-	1	-	-	-	1
Bachelor	47	260	37	129	25	498
Master	5	31	9	22	8	75
M.A.I.S.	1	1	2	1	-	5
First Professional	-	34	3	1	1	39
Doctorate	1	6	3	1	-	11
Total Minorities	54	332	54	154	34	628
Percent of degrees awarded	to U.S. min	orities = 1	4%			

Degrees Awarded to U.S. Minorities by Gender





Degrees Awarded by Major—Academic Year

College of Agricultural Science Agricultural Science Agricultural and Resource Economics College of Agricultural Science Commiss College of Agricultural Resource Commiss College of Business College of Agricultural Business College of Agricultural Business College of Agricultural Business College of Business College of Agricultural Education College of Education	Dogit		,a			Major Moddomio		-		
Management Man	COLLEGE/SCHOOL	BACH	MASTER	DOC	TOTAL	COLLEGE/SCHOOL	BACH	MASTE	R DOC	TOTAL
Agricultural and Resource	College of Agricultural Sciences									
Economics							_	4	2	6
Agricultural Business	•	-	1	4	5		21	-	-	
Management	Agricultural Business							11	6	
Agnicultral Education 1 1 1 0 1 0 1 1 0 1 1 1 0 1 1 1 0 1	-	28	-	-	28		90	38	4	132
Amimal Science 6			12	_		Computer Engineering	1	-	-	1
Animal Sciences 67	•			2		•	75	21	4	100
Signatur		-	3	3			405	•		444
Crop and Soll Science		-	-	-				6	-	
Crop Science		7	-	-	7		3	-	-	3
Crop Science	•	9	-	-	9	•	64	24	15	103
Entomology	Crop Science	-	1	3	4	-				
Entwinology - 4 2 6 Entwinology - 4 2 4 5 6 Entwinology - 4 4 2 6 6 Fisheries Science - 10 2 4 7 6 Industrial Engineering 32 11 2 45 6 7 6 7 6 Fisheries Science - 10 2 2 12 Materials Science - 4 1 6 6 6 7 6 6 6 7 6 6 6 7 6 6 6 7 6 6 6 7 6 6 6 7 6 6 7 6 6 7 6 6 7 6 6 7 6	Economics	-	-	1	1	Engineering	2	-	-	2
Environmental Economics, Policy and Management	Entomology	_	4	2	6		2	-	-	2
and Management 7 - - 7 International Studies 2 - - 2 -			-	_	J			-	-	8
Fisheries and Wildlife	-	7	_	_	7	5 5		11	2	
Materials Science - 10 2 12 Materials Science - 4 1 5	•							-	-	
Proof Science and Technology		48	-	-			6	-	-	
Medical Physics		-	-				- 04			
Nuclear Engineering		25	7	2	34	3 3	94		4	
Horticulture	General Agriculture	33	-	-	33		18		1	
Master of Agriculture 1 1 - 1 Adiation Health Physics 9 26 - 38 Rangeland Ecology and Management 10 2 1 13 TOTAL 581 176 39 796 Soil Science - 2 3 5 TOXCOlogy - 1 1 2 College of Forestry Torost Engineering 1 1 3 2 6 1 6 7 4 6 3 6 7 4 6 7 2 6 7 1 1 2 5 2 6 3 1 2 6 7 1 2 2 2 1 2 2 2 1 2 2 2 1 2 2 1 2 2 1 2 2 1 2 2 1 2 2 1 2 2 1 2 2 2 2	Horticulture	20	6	2	28		-		-	
Management	Master of Agriculture	-	1	-	1		9		_	
Soil Science	Rangeland Ecology and					,,,,,,,,,,,,,,,,,,,,,,,,,,,,,,,,,,,,,,,				
Total	Management	10	2	1	13	TOTAL	581	176	39	796
Forest Engineering	Soil Science	-	2	3	5					
Forest Engineering - Civil Engineering - Civ	Toxicology	-	1	1	2	College of Forestry				
Forest Engineering	TOTAL	254	58	26	338		11	3	2	16
Profest Management 25 25 25 25 25					000		4			4
Accountancy 63	Callaga of Business							-	-	
Forest Recreation Resources						_		-	-	
Business Administration 244 50 - 294 Forest Resources - 8 5 13			-	-				_	_	
Forest Science	Business Administration	244	50	-	294		-	8	5	
Finance 69	Business Information Systems	35	-	-	35	Forest Science	_	3	3	6
Namagement	Finance	69	-	-	69		85		-	
Marketing 53 - - 43	International Studies	1	-	-	1					
Marketing 53	Management	43	-	_	43			-	-	9
TOTAL 508 50 - 558	•	53	_	-		g .		-	-	
Wood Science and Technology 6 - - 6 College of Education - 21 - 21 Adult Education - 21 - 21 College Student Services - - 17 - 17 Administration - 17 - 17 Economics - 1 2 3 Counseling - 33 3 36 Environmental Science - 4 8 12 Education 68 14 11 93 Interdisciplinary Studies - 20 - 20 Teaching: Elementary Education - 71 - 71 Molecular and Cellular Biology - 6 6 12 Water Resources Engineering - 4 1 5 Water Resources Policy and Management Management - 5 - 5 Water Resources Science - 6 - 6 -			50					-	-	
College of Education Adult Education - 21 - 22 - 22 - 22 - 22 - 22 - 22 - 22 - 22 - 22 - 22 - 20 - 20 - 20 - 20 - 20 - 20 - 20 - 20 - 20 - 20 - 20 - 20 - 20 - 20 - 20 - 20 - 20 - 20 -	TOTAL	300	- 30		330				6	
Adult Education									16	
College Student Services Administration - 17 - 17 - 17 - 2 3 3 Economics - 2 - 2 2 - 2 2 - 2 2 - 2 2 - 2 2 - 2 2 - 2 2 - 2 2 - 2 2 - 2 2 - 2 2 - 2 2 - 2 2 - 2 2 - 2 2 - 2 2 - 2 2 - 2 2 - 2 - 2 - 2 - 2 - 2 - 2 - 2 - 2 - 2 - 2 - 2 - 2 - - - - - - - - - -	·					TOTAL	171	- 17	10	204
Applied Economics - 17 - 17 Economics - 1 2 3		-	21	-	21	Graduate School				
Administration - 17 - 17 Economics - 2 - 2 Counseling - 33 3 36 Environmental Science - 4 8 12 Education 68 14 11 93 Interdisciplinary Studies - 20 - 20 Teaching: Elementary Education - 71 - 71 Molecular and Cellular Biology - 6 6 12 Water Resources Engineering - 4 1 5 Water Resources Policy and Management - 5 - 5 Water Resources Science - 6 - 6	College Student Services						_	1	2	3
Counseling - 33 3 36 Environmental Science - 4 8 12 Education 68 14 11 93 Interdisciplinary Studies - 20 - 20 Teaching: Elementary Education - 71 - 71 Molecular and Cellular Biology - 6 6 12 Water Resources Engineering - 4 1 5 Education - 13 - 13 Water Resources Policy and Management - 5 - 5 Teaching: Music Education - 4 - 4 - 4 Water Resources Science - 6 - 6	Administration	-	17	-	17	• •	_		-	
Teaching: Elementary Education - 71 - 71 Molecular and Cellular Biology - 6 6 12 Teaching: Language Arts Water Resources Engineering - 4 1 5 Education - 13 - 13 Water Resources Policy and Management - 5 - 5 Teaching: Music Education - 4 - 4 4 Water Resources Science - 6 - 6 - 6	Counseling	-	33	3	36		-		8	
Teaching: Elementary Education - 71 - 71 Molecular and Cellular Biology - 6 6 12 Teaching: Language Arts Water Resources Engineering - 4 1 5 Education - 13 - 13 Water Resources Policy and Management - 5 - 5 Teaching: Music Education - 4 - 4 4 Water Resources Science - 6 - 6 - 6	Education	68	14	11	93	Interdisciplinary Studies	-	20	-	20
Teaching: Language Arts Education - 13 - 13 Teaching: Music Education - 4 - 4 Water Resources Engineering - 4 1 5 Water Resources Policy and Management - 5 - 5 Water Resources Science - 6 - 6		_	71	-			-		6	
Education - 13 - 13 Water Resources Policy and Teaching: Music Education - 4 - 4 Water Resources Science - 5 - 5 Water Resources Science - 6 - 6	-				• •		-	4	1	5
Teaching: Music Education - 4 - 4 Water Resources Science - 6 - 6		_	13	_	13					
Water resources Science - 0 - 0				_		•	-		-	
TOTAL - 48 17 65				1.4			-		-	
	IOIAL	90	1/3	14	∠35	IOIAL	-	48	17	65



COLLEGE/SCHOOL	BACH	MASTER	DOC	TOTAL	COLLEGE/SCHOOL	BACH	MASTER	DOC	TOTAL
College of Liberal Arts					Housing Studies	19	-	-	19
Anthropology	16	-	-	16	Human Development and Family				
Applied Anthropology	-	8	-	8	Sciences	220	-	-	220
Applied Ethics	-	1	-	1	Human Development and Family				
Applied Visual Arts	49	-	-	49	Studies	-	1	3	4
Art	7	-	-	7	Interior Design	34	-	-	34
Creative Writing	-	9	-	9	International Studies	1	-	-	1
Economics	22	-	-	22	Merchandising Management	64	-	-	64
English	55	6	-	61	Movement Studies in Disability	-	1	-	1
Ethnic Studies	4	-	-	4	Nutrition	43	1	1	45
French	6	-	-	6	Public Health	37	34	4	75
German	8	-	-	8	TOTAL	645	56	14	715
History	56	-	-	56	College of Science				
History of Science	-	3	-	3	College of Science		4		4
International Studies	3	-	-	3	Applied Physics	-	1	-	1
Liberal Studies	190	-	-	190	Biochemistry and Biophysics	19	1	4	24
Music	17	-	-	17	Biology	107	-	-	107
Philosophy	18	-	-	18	Botany	15	-	-	15
Political Science	65	-	-	65	Botany and Plant Pathology	-	6	3	9
Psychology	107	-	-	107	Chemistry	30	6	8	44
Public Policy	-	16	-	16	Computational Physics	3	_	_	3
Sociology	57	-	-	57	Earth Science	8	_	_	8
Spanish	29	-	-	29	Environmental Science	37	_		
Speech Communication Women Studies	64 5	-	-	64 5		_	-	-	37
TOTAL	778	43		821	General Science	145	-	-	145
TOTAL	770	43		021	Geography	9	6	4	19
0.11					Geology	13	5	3	21
College of Oceanic and Atmosphere	eric Sciel				International Studies	6	-	-	6
Atmospheric Sciences	-	2	-	2	Mathematical Sciences	3	-	-	3
Geophysics	-	1	-	1	Mathematics	20	11	7	38
Marine Resource Management	-	13	-	13	Mathematics Education	-	8	_	8
TOTAL	-	21	4	25	Microbiology	26	3	4	33
					Physics	8	2	3	13
College of Pharmacy					Science Education	Ū	29	3	32
Pharmacy	-	3	-	3		-			
Pharmacy, Doctor of Pharmacy					Statistics	-	20	1	21
(4-year)	-	-	92	92	Zoology	30	1	4	35
TOTAL	-	3 -	92	95	TOTAL	479	99	44	622
College of Public Health and Huma	an Scienc	es			College of Veterinary Medicine				
Apparel Design	27	_	_	27	Veterinary Medicine - DVM	_	_	49	49
Athletic Training	1	-	_	1	Veterinary Science	-	1	-	1
Design and Human Environment	· -	5	2	7	TOTAL	-	1	49	50
Exercise and Sport Science	149	14	4	167					
Health Management and Policy	25	-	-	25	TOTAL University	3,484	745	315	4,544
Health Promotion and Health Behavior	25	_	_	25	* Joint program involving Callages of A	arioultural	Soionasa	orestri	Liboral
Donavior	20	=	-	23	*Joint program involving Colleges of A	gricultural	JUICITUES, F	orestry,	LIDEI AI

Arts, and Science.



Master of Arts in Interdisciplinary Studies (M.A.I.S.) Degrees

Major	Number
Adult Education	2
Anthropology	3
Applied Anthropology	2
Applied Ethics	1
Art	3
College Student Services Administration	1
Education	3
English	2
Ethnic Studies	4
Geography	1
History	2
Human Development and Family Studies	2
Philosophy	4
Political Science	4
Psychology	2
Sociology	4
Soil Science	1
Speech Communication	9
Statistics	1
Women Studies	6
Unknown	3
Total	60

TOTAL NUMBER OF M.A.I.S. DEGREES AWARDED	20
--	----

Note: Each M.A.I.S. degree is comprised of three fields, one primary and two secondary. One field must be from the College of Liberal Arts.

ROTC Con	nmission	S			
	2006-07	2007-08	2008-09	2009-10	2010-11
Air Force	21	14	13	13	14
Army	14	10	16	8	27
Navy/Marines	34	21	19	29	21
TOTAL	69	45	48	50	62
Source: ROTC	units.				

Certificates, Initial Licensure, and Endorsements Conferred

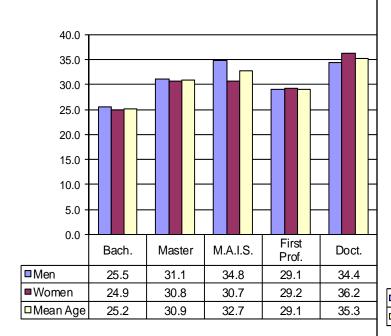
	Men	Women	Total
Certificate			
Accounting	4	2	6
Fisheries Management	1	3	4
Geographic Information Science	7	5	12
Gerontology	-	9	9
Latin American Affairs	1	-	1
Marine Resource Management	1	2	3
Sustainable Natural Resources	3	5	8
Water Conflict Management and Transformation	-	1	1
Sub Total	17	27	44
Credential			
Non-Degree Business	1	-	1
Non-Degree Liberal Arts		1	1
Non-Degree Science		1	1
Sub Total	1	2	3
Initial Licensure			
Early Childhood Teacher Education	17	111	128
Elementary Education	23	122	145
Junior High/Middle School	29	53	82
Secondary Teacher Education	33	64	97
Sub Total	102	350	452
Continuing Licensure			
Secondary Teacher Education	-	1	1
Sub Total	-	1	1
TOTAL	120	380	500



Degrees Conferred by Type and College

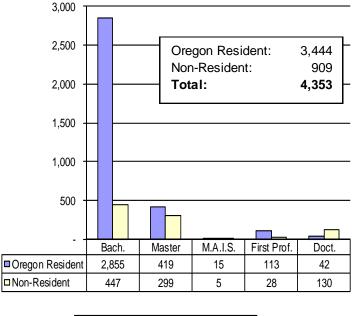
Degree		AGR	BUS	ED	ENGR	FOR	GRAD	LA	ОС	PHARM	PHHS	SCI	VM	Total
BA	Bachelor of Arts	-	11	29	2	-	-	352	-	-	2	4	-	400
BFA	Bachelor of Fine Arts	-	-	-	-	-	-	48	-	-	-	-	-	48
BS	Bachelor of Science	249	493	39	555	170	-	362	-	-	638	446	-	2,952
HBA	Honors Bachelor of Arts	-	1	-	1	-	-	13	-	-	-	6	-	21
HBFA	Honors Bachelor of Fine Arts	-	-	-	-	-	-	1	-	-	-	-	-	1
HBS	Honors Bachelor of Science	5	3	-	23	1	-	2	-	-	5	23	-	62
EDM	Master of Education	-	-	46	-	-	-	-	-	-	-	-	-	46
MA	Master of Arts	-	-	-	-	-	-	18	-	-	-	-	-	18
MAG	Master of Agriculture	2	-	-	-	-	-	-	-	-	-	-	-	2
MAT	Master of Arts Teaching	-	-	88	-	-	-	-	-	-	-	-	-	88
MBA	Master of Business Administration	-	50	-	-	-	-	-	-	-	-	-	-	50
MBE	Master of Business and Engineering	-	-	-	6	-	-	-	-	-	-	-	-	6
MENG	Master of Engineering	-	-	-	41	-	-	-	-	-	-	-	-	41
MF	Master of Forestry	-	-	-	-	3	-	-	-	-	-	-	-	3
MFA	Master of Fine Arts	-	-	-	-	-	-	9	-	-	-	-	-	9
MHP	Master of Health Physics	-	-	-	12	-	-	-	-	-	-	-	-	12
MNR	Master of Natural Resources	-	-	-	-	1	-	-	-	-	-	-	-	1
MOCE	Master of Ocean Engineering	-	-	-	4	-	-	-	-	-	-	-	-	4
MPH	Master of Public Health	-	-	-	-	-	-	-	-	-	34	-	-	34
MPP	Master of Public Policy	-	-	-	-	-	-	16	-	-	-	-	-	16
MS	Master of Science	56	-	39	113	13	28	-	21	3	22	99	1	395
MAIS	Master of Arts in Interdisciplinary Studies	-	-	-	-	-	20	-	-	-	-	-	-	20
D PHAR	Doctor of Pharmacy	-	-	-	-	-	-	-	-	92	-	-	-	92
DVM	Doctor of Veterinary Medicine	-	-	-	-	-	-	-	-	-	-	-	49	49
PHD	Doctor of Philosophy	26	-	14	39	16	17	-	4	-	14	44	-	174
TOTAL		338	558	255	796	204	65 -	821 -	- 25	- 95	- 715 -	622	- 50	4,544

Average Age of Graduates



■Men ■Women ■Mean Age

Residency of Graduates



□ Non-Resident

□ Oregon Resident

Oregon State

Headcount of Students Awarded a Degree By College/School

		Bachelor			Master			Doctorate		All	
	# of	% of Total %	% of Total Bach. Deg. for	# of	% of Total for	% of Total Mast. Deg.	# of	% of Total for Doct. Deg. for	% of Total Doct. Deg. for	Total	6
College/School	Students	College	Univ.	Students	College	for Univ.	Students	College	Univ.	Students	%
Agricultural Sciences	249	75.7	7.5	55	16.7	7.5	25	7.6	8.0	329	7.6
Business	458	2.06	13.9	47	6.3	6.4	0	0:0	0.0	505	11.6
Education	67	26.4	2.0	173	68.1	23.4	41	5.5	4.5	254	5.8
Engineering	561	72.5	17.0	175	22.6	23.7	38	6.4	12.1	774	17.8
Forestry	171	83.8	5.2	17	8.3	2.3	16	7.8	5.1	204	4.7
Graduate School*	0	0.0	0.0	48	73.8	6.5	17	26.2	5.4	65	1.5
Liberal Arts	725	94.4	22.0	43	5.6	5.8	0	0:0	0.0	768	17.6
Oceanic and Atmospheric Sciences	0	0.0	0.0	21	84.0	2.8	4	16.0	1.3	25	9.0
Pharmacy**	0	0.0	0.0	ო	3.2	0.4	92	8.96	29.4	96	2.2
Public Health and Human Sciences	616	89.8	18.7	56	8.2	7.6	4	2.0	4.5	989	15.8
Science	455	76.1	13.8	66	16.6	13.4	44	7.4	14.1	598	13.7
Veterinary Medicine***	0	0.0	0.0	~	2.0	0.1	49	98.0	15.7	20	7.
TOTAL	3,302	75.9	100.0	738	17.0	100.0	313	7.2	100.0	4,353	100.0
tailoobood botoollanban ylao ooroot toilo											

First degree only, unduplicated headcount.

^{*}Masters in Graduate School include students receiving M.A.I.S. degrees.

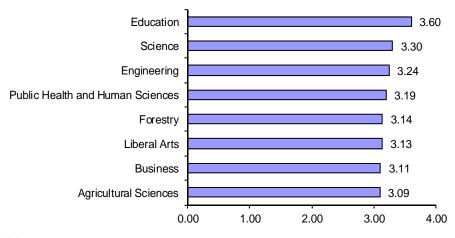
^{**}Doctorates in Pharmacy include Pharm D. First Professional degrees.

^{***}Doctorate in Veterinary Medicine include D.V.M. First Professional degrees.

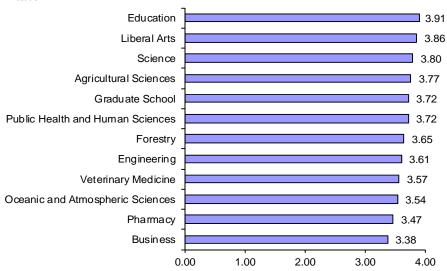


Grade Point Average of Graduates

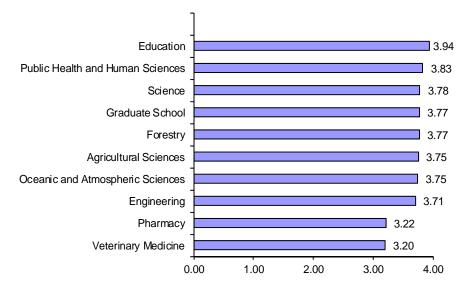
Bachelor



Master




Doctorate and First Professional



Grade Point Average- by Degree Type and Gender		
	2010	2011
Bachelor		
Men	3.12	3.13
Women	3.23	3.25
ALL	3.17	3.19
Master		
Men	3.68	3.65
Women	3.78	3.80
ALL	3.73	3.73
M.A.I.S. Men Women ALL	3.70 3.87 3.78	3.71 3.81 3.77
First Profession	nal	
Men	3.12	3.13
Women	3.21	3.25
ALL	3.18	3.21
Doctorate		
Men	3.75	3.74
Women	3.80	3.83
ALL	3.77	3.78
All Graduates		
Men	3.24	3.24
Women	3.34	3.37
ALL	3.29	3.31

Degrees Conferred by Degree type: Academic Years 1992-93 to 2010-11



Note: The number of First Professional degrees awarded between 1992–93 and 1995–96 is for Doctor of Veterinary Medicine only. From 1996–97 to present, the First Professional degrees include both the DVM and Doctor of Pharmacy degrees.



Highlights

- The number of degrees awarded during the 2010-11 academic year was 4,544. In all, OSU has awarded 209,005 degrees through 142 annual commencements.
- Compared to 2009-10, the total number of degrees awarded increased by 1.2%. The number of Bachelor degrees increased by .9%; First Professional degrees increased by 7.6%; Masters degrees increased by 2.5%; and Doctoral degrees decreased by -2.8%.
- 5 students received three degrees; and 181 students received two degrees.
- The College of Liberal Arts awarded the largest number of degrees (821) when compared to the other academic units.
- The average age for Bachelor, Master, M.A.I.S, First Professional, and Doctorate degree recipients was 25.2, 30.9, 32.7, 29.1, and 35.3, respectively.
- The College of Science had the largest percentage of U.S. minority graduates: 18.2%.
- The number of U.S. minority graduates was 628 or 14% of all graduates in 2010-11. More U.S. minority women (333) than men (295) earned degrees in 2010-11 at OSU.
- 79.1% of the graduates were Oregon residents; 20.9% of the graduates were non-residents.

■ The grade point average (GPA) for students receiving Bachelor, Master, M.A.I.S, First Professional, and Doctorate degrees was 3.19, 3.73, 3.77, 3.21, and 3.78, respectively.

Top Five Majors by Degree Type: Bachelor's **Business Administration** 244 Human Development and Family Sciences 220 Liberal Studies 190 Exercise and Sport Science 149 General Science 145 Master's Teaching: Elementary Education 71 **Business Administration** 50 38 Civil Engineering Public Health 34 33 Counseling **Doctorate and First Professional** Pharmacy, Doctor of Pharmacy (4-year) 92 Veterinary Medicine - DVM 49 **Electrical and Computer Engineering** 15 Education 11 Chemistry 8 **Environmental Science** 8 7 Mathematics Chemical Engineering 6 Wood Science 6

142nd Commencement



OSU Marketing