

# **Graduation Summary 2005-2006**



Office of Institutional Research . No. 18, September 2006 . http://oregonstate.edu/admin/aa/ir/graduationsum.html

This annual Graduation Summary provides statistical information about OSU students who received degrees and certificates during Summer 2005, Fall 2005, Winter 2006, and Spring 2006. We encourage readers to provide comments and suggestions that will lead to an improvement in the quality and use of this publication. If you desire degree information in a form not provided in this summary report, please contact the Office of Institutional Research at 541-737-9600.

### **Degrees Conferred** by Degree Type

| Doctor of Education   | . 5                               | ,         | J )            |           |
|---|-----------------------------------|-----------|----------------|-----------|
| Doctor of Phinosophy  |                                   | 2003-2004 | 2004-2005      | 2005-2006 |
| Doctor of Philosophy   164  | Doctor of Education               | 8         | 8              | 3         |
| Doctor of Veterinary Medicine   | Doctor of Pharmacy                | 70        | 64             | 80        |
| Master of Agriculture         2         6         -           Master of Arts         18         21         20           Master of Arts in Interdisciplinary Studies         30         19         24           Master of Arts Teaching         77         42         49           Master of Business Administration         57         43         39           Master of Education         55         86         51           Master of Education         55         86         51           Master of Education         55         86         51           Master of Education         5         9         7           Master of Fine Arts         5         9         7           Master of Cocan Engineering         3         1         3         6           Master of Public Pelicy         -         3         2         29         19           Master of Science         477         497         423         423         423         423         423         423         423         426         423         423         466         660         5         5         660         5         12         2         20         60         12         2         2   | Doctor of Philosophy              | 164       | 151            | 163       |
| Master of Agriculture         2         6         -           Master of Arts         118         21         20           Master of Arts Interdisciplinary Studies         30         19         24           Master of Arts Teaching         77         42         49           Master of Business Administration         57         43         39           Master of Business and Engineering         -         1         1           Master of Engineering         3         10         16           Master of Engineering         3         10         16           Master of Fublic Health         32         29         19           Master of Public Policy         -         3         2           Master of Public Policy         -         3         2           Master of Science         477         497         423           Master of Science         477         497         423           Master of Public Policy         -         3         2           Master of Science         477         497         423           Master of Science         477         497         423           Master of Science         477         497         423  | Doctor of Veterinary Medicine     | 33        | 35             | 38        |
| Master of Arts in Interdisciplinary Studies         18         21         20           Master of Arts Teaching         77         42         49           Master of Business Administration         57         43         39           Master of Eusiness and Engineering         -         1         1           Master of Eucation         55         86         51           Master of Engineering         3         10         16           Master of Engineering         3         10         16           Master of Ocean Engineering         -         6         3           Master of Public Policy         -         3         2           Master of Public Policy         -         3         2           Master of Science         477         497         423           Master of Science         477         497         423           Master of Software Engineering         1         3         -           College of Agricultural Sciences         -         -         2           College of Engineering         6         1         2           College of Engineering         6         1         2           College of Engineering         6         1         2  |                                   | 275       | 258            | 284       |
| Master of Arts in Interdisciplinary Studies         18         21         20           Master of Arts Teaching         77         42         49           Master of Business Administration         57         43         39           Master of Eusiness and Engineering         -         1         1           Master of Eucation         55         86         51           Master of Engineering         3         10         16           Master of Engineering         3         10         16           Master of Ocean Engineering         -         6         3           Master of Public Policy         -         3         2           Master of Public Policy         -         3         2           Master of Science         477         497         423           Master of Science         477         497         423           Master of Software Engineering         1         3         -           College of Agricultural Sciences         -         -         2           College of Engineering         6         1         2           College of Engineering         6         1         2           College of Engineering         6         1         2  |                                   | 0         |                |           |
| Master of Arts in Interdisciplinary Studies         30         19         24           Master of Business Administration         57         43         39           Master of Business Administration         57         43         39           Master of Business and Engineering         -         1         1           Master of Engineering         3         10         16           Master of Engineering         3         10         16           Master of Fine Arts         5         9         7           Master of Public Policy         -         6         3           Master of Public Pelicy         -         3         2           Master of Science         477         497         423           Master of Science         -         -         2           College of Agricultural Sciences         28         23         36           College of Engineering         6         1         2  | •                                 |           |                | -         |
| Master of Arts Teaching         77         42         49           Master of Business Administration         57         43         39           Master of Business and Engineering         -         1         1           Master of Education         55         86         51           Master of Engineering         3         10         16           Master of Engineering         3         10         16           Master of Fine Arts         5         9         7           Master of Public Policy         -         6         3           Master of Public Policy         -         3         2           Master of Science         477         497         423           Master of Science         477         497         423           Master of Science         477         497         423           Master of Science         -         -         2           College of Agricultural Sciences         -         -         2           College of Education         -         7         8           College of Engineering         6         1         2           College of Engineering         6         1         2           College of For  |                                   |           |                |           |
| Master of Business Administration         57         43         39           Master of Business and Engineering         -         1         1           Master of Education         55         86         51           Master of Engineering         3         10         16           Master of Engineering         1         3         6           Master of Forestry         1         3         6           Master of Public Health         32         29         19           Master of Public Policy         -         3         2           Master of Science         477         497         423           Master of Science         477         497         423           Master of Science Engineering         1         3         -           Master of Science Agricultural Sciences         -         -         2           College of Agricultural Sciences         -         -         2           College of Engineering         6         1         2           College of Engineering         6         1         2           College of Liberal Arts         282         308         313           College of Liberal Arts         282         308         313     <   |                                   |           |                |           |
| Master of Business and Engineering         -         1         1           Master of Education         55         86         51           Master of Engineering         3         10         16           Master of Fine Arts         5         9         7           Master of Frubic Arts         5         9         7           Master of Public Policy         -         6         3           Master of Public Policy         -         3         2           Master of Science         477         497         423           Master of Science         -         -         2         2           College of Engineering         6         1         2         2           College of Liberal Arts         282         308         313         3  | · ·                               |           |                |           |
| Master of Education         55         86         51           Master of Engineering         3         10         16           Master of Fine Arts         5         9         7           Master of Forestry         1         3         6           Master of Porestry         1         3         6           Master of Public Health         32         29         19           Master of Public Policy         -         3         2           Master of Science         477         497         423           Master of Solivare Engineering         1         3         -           Master of Solivare Engineering         1         3         -           Master of Solivare Engineering         1         3         -           College of Agricultural Sciences         -         -         2           College of Education         -         -         7         8           College of Education         -         -         7         8           College of Engineering         6         1         2         2           College of Liberal Arts         282         308         313         3         3         3         3         3         3  |                                   | -         |                |           |
| Master of Engineering         3         10         16           Master of Fine Arts         5         9         7           Master of Orestry         1         3         6           Master of Ocean Engineering         -         6         3           Master of Public Policy         -         3         2           Master of Science         477         497         423           Master of Science of Agricultural Sciences         -         -         2           College of Agricultural Sciences         -         -         7         8           College of Education         -         -         7         8           College of Forestry         1         -         -         -           College of Forestry         1         -         -         -           College of Forestry         1         -         -         -         -           College of Forestry         1         -         -         -         -         -  | 0 0                               | 55        | · ·            |           |
| Master of Fine Arts         5         9         7           Master of Forestry         1         3         6           Master of Public Health         32         29         19           Master of Public Policy         -         3         2           Master of Science         477         497         423           Master of Science of Education         -         -         2           College of Education         -         -         7         8           College of Engineering         6         1         2         -           College of Engineering         6         1         -         -         -         -         -         -         -         -         -         -         -         -         -         -         -   |                                   |           |                |           |
| Master of Forestry         1         3         6           Master of Ocean Engineering         -         6         3           Master of Public Pealth         32         29         19           Master of Subrice         477         497         423           Master of Science         477         497         423           Master of Science of Science of Sciences         -         -         2           College of Agricultural Sciences of Education of College of Engineering         6         1         2           College of Forestry         1         -         -         -           College of Forestry         1         -         -         -           College of Education         -         -         5         -   | 5 5                               | 5         | 9              |           |
| Master of Dublic Health         32         29         19           Master of Public Public Policy         -         3         2           Master of Science         477         497         423           Master of Science of Science of Goldego of Business         28         23         36           College of Business         28         23         36           College of Education         -         7         8           College of Engineering         6         1         2           College of Health and Human Sciences         4         -         5           College of Health Arts         282         308         313           College of Science         8         7         8           College of Liberal Arts         34         50         59           Bachelor of Science         284         286         256   |                                   | 1         | 3              | 6         |
| Master of Science         477         497         423           Master of Science         477         497         423           Master of Software Engineering         1         3         -           758         778         660           Bachelor of Arts         -         -         2           College of Agricultural Sciences         -         -         2           College of Education         -         -         7         8           College of Engineering         6         1         2         -           College of Forestry         1         -         -         -         5           College of Health and Human Sciences         4         -         -         5         -         -         5         -   | Master of Ocean Engineering       | -         | 6              | 3         |
| Master of Science         477         497         423           Master of Software Engineering         1         3         -           758         778         660           Bachelor of Arts         College of Argicultural Sciences         -         -         2           College of Business         28         23         36           College of Education         -         7         8           College of Engineering         6         1         2           College of Health and Human Sciences         4         -         5           College of Liberal Arts         282         308         313           College of Science         8         7         8           College of Science         3         34         50         59           Bachelor of Science         284         286         256           College of Agricultural Sciences         284         286         256           College of Agricultural Sciences         284         286         256           College of Agricultural Sciences         284         286         256           College of Engineering         516         499         560           College of Forestry         81         6  |                                   | 32        | 29             | 19        |
| Master of Software Engineering         1         3         -           Bachelor of Arts         College of Agricultural Sciences         -         -         2           College of Agricultural Sciences         -         -         7         8           College of Education         -         -         7         8           College of Engineering         6         1         2         - </td <td>Master of Public Policy</td> <td>-</td> <td>3</td> <td>2</td>  | Master of Public Policy           | -         | 3              | 2         |
| Bachelor of Arts  | Master of Science                 | 477       | 497            | 423       |
| Sachelor of Arts  | Master of Software Engineering    | 1         | 3              | -         |
| College of Agricultural Sciences         -         -         2           College of Business         28         23         36           College of Education         -         7         8           College of Engineering         6         1         2           College of Forestry         1         -         -           College of Health and Human Sciences         4         -         5           College of Liberal Arts         282         308         313           College of Science         329         346         374           Bachelor of Fine Arts         34         50         59           Bachelor of Science         284         286         256           College of Liberal Arts         34         50         59           Bachelor of Science         284         286         256           College of Agricultural Sciences         284         286         256           College of Agricultural Sciences         284         286         256           College of Education         6         16         30           College of Engineering         516         499         560           College of Forestry         81         60         78  |                                   | 758       | 778            | 660       |
| College of Business         28         23         36           College of Education         -         7         8           College of Engineering         6         1         2           College of Forestry         1         -         -           College of Health and Human Sciences         4         -         5           College of Liberal Arts         282         308         313           College of Science         8         7         8           College of Science         329         346         374           Bachelor of Fine Arts         34         50         59           Bachelor of Science         284         286         256           College of Agricultural Sciences         284         286         256           College of Business         442         462         432           College of Education         6         16         30           College of Engineering         516         499         560           College of Forestry         81         60         78           College of Liberal Arts         520         531         593           College of Liberal Arts         520         531         593  |                                   |           |                | _         |
| College of Education         -         7         8           College of Engineering         6         1         2           College of Forestry         1         -         -           College of Health and Human Sciences         4         -         5           College of Liberal Arts         282         308         313           College of Science         8         7         8           Bachelor of Fine Arts         34         50         59           Bachelor of Science         284         286         256           College of Liberal Arts         34         50         59           Bachelor of Science         284         286         256           College of Agricultural Sciences         284         286         256           College of Education         6         16         30           College of Education         6         16         30           College of Engineering         516         499         560           College of Forestry         81         60         78           College of Health and Human Sciences         520         531         593           College of Science         406         458         494  |                                   | -         | -              |           |
| College of Engineering         6         1         2           College of Forestry         1         -         -           College of Health and Human Sciences         4         -         5           College of Liberal Arts         282         308         313           College of Science         8         7         8           Bachelor of Fine Arts         329         346         374           Bachelor of Science         8         7         8           College of Liberal Arts         34         50         59           Bachelor of Science         284         286         256           College of Agricultural Sciences         284         286         256           College of Agricultural Sciences         284         286         256           College of Business         442         462         432           College of Education         6         16         30           College of Engineering         516         499         560           College of Forestry         81         60         78           College of Health and Human Sciences         520         531         593           College of Business         -         -         1   | •                                 | 28        |                |           |
| College of Forestry         1         -         -         5           College of Liberal Arts         282         308         313           College of Science         8         7         8           329         346         374           Bachelor of Fine Arts         34         50         59           Bachelor of Science         34         50         59           College of Liberal Arts         34         50         59           Bachelor of Science         284         286         256           College of Agricultural Sciences         284         286         256           College of Agricultural Sciences         284         286         256           College of Education         6         16         30           College of Education         6         16         30           College of Engineering         516         499         560           College of Forestry         81         60         78           College of Health and Human Sciences         520         531         593           College of Science         406         458         494           College of Engineering         1         -         -         1  | •                                 | -         | ' <del>-</del> |           |
| College of Liberal Arts         282         308         313           College of Science         8         7         8           College of Science         329         346         374           Bachelor of Fine Arts         34         50         59           College of Liberal Arts         34         50         59           Bachelor of Science         284         286         256           College of Agricultural Sciences         284         286         256           College of Agricultural Sciences         284         286         256           College of Business         442         462         432           College of Education         6         16         30           College of Engineering         516         499         560           College of Forestry         81         60         78           College of Health and Human Sciences         520         531         593           College of Science         406         458         494           2,629         2,714         2,834           Honors Baccalaureate in Arts         -         -         1           College of Health and Human Sciences         -         2         1  |                                   |           | 1              | 2         |
| College of Liberal Arts         282         308         313           College of Science         8         7         8           Bachelor of Fine Arts         329         346         374           Bachelor of Fine Arts         34         50         59           Bachelor of Science         59         59           Bachelor of Science         284         286         256           College of Agricultural Sciences         284         286         256           College of Business         442         462         432           College of Education         6         16         30           College of Engineering         516         499         560           College of Forestry         81         60         78           College of Health and Human Sciences         520         531         593           College of Liberal Arts         374         402         391           College of Science         406         458         494           Honors Baccalaureate in Arts         -         -         1           College of Health and Human Sciences         -         2         1           College of Science         3         2         3  | ,                                 |           | -              | -         |
| College of Science         8         7         8           Bachelor of Fine Arts         329         346         374           College of Liberal Arts         34         50         59           Bachelor of Science         34         50         59           College of Science         284         286         256           College of Business         442         462         432           College of Education         6         16         30           College of Engineering         516         499         560           College of Forestry         81         60         78           College of Health and Human Sciences         520         531         593           College of Liberal Arts         374         402         391           College of Science         406         458         494           406         458         494           407         2,714         2,834           Honors Baccalaureate in Arts         -         -         1           College of Engineering         1         -         -           College of Liberal Arts         14         14         17           College of Liberal Arts         -   | •                                 |           | 308            | -         |
| Sachelor of Fine Arts   | •                                 |           |                |           |
| Bachelor of Fine Arts   | Soliege of Solience               |           |                |           |
| Sachelor of Science   | Bachelor of Fine Arts             |           |                |           |
| Bachelor of Science   | College of Liberal Arts           | 34        | 50             | 59        |
| College of Agricultural Sciences         284         286         256           College of Business         442         462         432           College of Education         6         16         30           College of Engineering         516         499         560           College of Forestry         81         60         78           College of Health and Human Sciences         520         531         593           College of Liberal Arts         374         402         391           College of Science         406         458         494           2,629         2,714         2,834           Honors Baccalaureate in Arts         -         -         1           College of Business         -         -         -         1           College of Health and Human Sciences         -         2         1           College of Health and Human Sciences         -         2         1           College of Science         3         2         3           Tollege of Liberal Arts         14         14         14         7           College of Agricultural Sciences         9         4         8           College of Agricultural Sciences         9  | -                                 | 34        | 50             | 59        |
| College of Business         442         462         432           College of Education         6         16         30           College of Engineering         516         499         560           College of Forestry         81         60         78           College of Health and Human Sciences         520         531         593           College of Liberal Arts         374         402         391           College of Science         406         458         494           2,629         2,714         2,834           Honors Baccalaureate in Arts         -         -         1           College of Business         -         -         -         1           College of Health and Human Sciences         -         2         1         -           College of Health and Human Sciences         -         2         1         -         -         -         -         -         1         -         -         -         -         -         1         -         -         -         -         -         -         1         -         -         -         -         -         -         -         -         -         -         -         -   | Bachelor of Science               |           |                |           |
| College of Education         6         16         30           College of Engineering         516         499         560           College of Forestry         81         60         78           College of Health and Human Sciences         520         531         593           College of Liberal Arts         374         402         391           College of Science         406         458         494           Honors Baccalaureate in Arts         2,629         2,714         2,834           Honors Baccalaureate in Arts         -         -         1         -         -         -         1         -         -         -         -         1         -  |                                   |           |                | 256       |
| College of Engineering         516         499         560           College of Forestry         81         60         78           College of Health and Human Sciences         520         531         593           College of Liberal Arts         374         402         391           College of Science         406         458         494           406         458         494           2,629         2,714         2,834           Honors Baccalaureate in Arts         -         -         1           College of Business         -         -         -         1           College of Engineering         1         -         -         -           College of Health and Human Sciences         -         2         1         1           College of Science         3         2         3         1           College of Science         3         2         3         1           Honors Baccalaureate in Fine Arts         -         -         -         1           College of Liberal Arts         -         -         -         1           Honors Baccalaureate in Science         9         4         8           College of Agricultural Science  | •                                 | · ·=      |                |           |
| College of Forestry         81         60         78           College of Health and Human Sciences         520         531         593           College of Liberal Arts         374         402         391           College of Science         406         458         494           Honors Baccalaureate in Arts         2,629         2,714         2,834           Honors Baccalaureate in Arts         -         -         1           College of Business         -         -         1           College of Health and Human Sciences         -         2         1           College of Liberal Arts         14         14         7           College of Science         3         2         3           Temperature and the Arts         -         -         1           College of Liberal Arts         -         -         1           College of Agricultural Sciences         9         4         8           College of Business         1         2         4           College of Business         1         2         4           College of Engineering         23         17         29           College of Forestry         -         1         1  | •                                 |           |                |           |
| College of Health and Human Sciences         520         531         593           College of Liberal Arts         374         402         391           College of Science         406         458         494           2,629         2,714         2,834           Honors Baccalaureate in Arts         College of Business         -         -         1           College of Engineering         1         -         -           College of Health and Human Sciences         -         2         1           College of Liberal Arts         14         14         7           College of Science         3         2         3           Temperature         18         18         12           Honors Baccalaureate in Fine Arts         -         -         -         1           College of Liberal Arts         -         -         -         1           Honors Baccalaureate in Science         -         -         -         1           College of Eliberal Arts         -         -         -         1           Honors Baccalaureate in Sciences         9         4         8           College of Business         1         2         4  | 0 0                               |           |                |           |
| College of Liberal Arts         374         402         391           College of Science         406         458         494           2,629         2,714         2,834           Honors Baccalaureate in Arts         -         -         -         1           College of Business         -         -         -         1           College of Engineering         1         -         -         -           College of Health and Human Sciences         -         2         1         1           College of Liberal Arts         14         14         14         7         7         1           College of Science         3         2         3         3         12         3         1         1         7         -         -         1         1         7         -         -         -         -         1         1         -  |                                   |           |                |           |
| College of Science         406 2,629         458 2,714         494 2,834           Honors Baccalaureate in Arts         College of Business         -         -         1           College of Business         -         -         -         1           College of Engineering         1         -         -         -           College of Health and Human Sciences         -         2         1           College of Liberal Arts         14         14         14         7           College of Science         3         2         3         3           Honors Baccalaureate in Fine Arts         -         -         -         1           College of Liberal Arts         -         -         -         1           Honors Baccalaureate in Science         -         -         -         1           College of Agricultural Sciences         9         4         8           College of Agricultural Sciences         9         4         8           College of Engineering         23         17         29           College of Engineering         23         17         29           College of Health and Human Sciences         3         4         2           College of Libe  | 3                                 |           |                |           |
| College of Business   -   -   1   | 3                                 |           |                |           |
| Honors Baccalaureate in Arts   College of Business  | College of Science                |           |                |           |
| College of Business         -         -         1           College of Engineering         1         -         -           College of Health and Human Sciences         -         2         1           College of Liberal Arts         14         14         7           College of Science         3         2         3           Honors Baccalaureate in Fine Arts         -         -         -         1           College of Liberal Arts         -         -         -         1           Honors Baccalaureate in Science         -         -         -         1           College of Agricultural Sciences         9         4         8           College of Business         1         2         4           College of Business         1         2         4           College of Engineering         23         17         29           College of Forestry         -         1         1         1           College of Health and Human Sciences         3         4         2           College of Liberal Arts         2         7         2           College of Science         33         20         27           Tollege of Science         33 <td>Honors Baccalaureate in Arts</td> <td>2,029</td> <td>2,714</td> <td>2,034</td> | Honors Baccalaureate in Arts      | 2,029     | 2,714          | 2,034     |
| College of Engineering         1         -         -           College of Health and Human Sciences         -         2         1           College of Liberal Arts         14         14         7           College of Science         3         2         3           Honors Baccalaureate in Fine Arts         -         -         -         1           College of Liberal Arts         -         -         -         1           Honors Baccalaureate in Science         -         -         -         1           College of Agricultural Sciences         9         4         8           College of Business         1         2         4           College of Business         1         2         4           College of Engineering         23         17         29           College of Forestry         -         1         1         1           College of Health and Human Sciences         3         4         2           College of Liberal Arts         2         7         2           College of Science         33         20         27           Tollege of Science         33         20         27  |                                   | -         | -              | 1         |
| College of Health and Human Sciences         -         2         1           College of Liberal Arts         14         14         7           College of Science         3         2         3           18         18         12           Honors Baccalaureate in Fine Arts         -         -         -         1           College of Liberal Arts         -         -         -         1           Honors Baccalaureate in Science         -         -         -         1           College of Agricultural Sciences         9         4         8           College of Business         1         2         4           College of Engineering         23         17         29           College of Forestry         -         1         1           College of Health and Human Sciences         3         4         2           College of Liberal Arts         2         7         2           College of Science         33         20         27           71         55         73   |                                   | 1         | -              |           |
| College of Liberal Arts         14         14         7           College of Science         3         2         3           Honors Baccalaureate in Fine Arts         -         -         -         1           College of Liberal Arts         -         -         -         1           Honors Baccalaureate in Science         -         -         1           College of Agricultural Sciences         9         4         8           College of Business         1         2         4           College of Engineering         23         17         29           College of Forestry         -         1         1           College of Health and Human Sciences         3         4         2           College of Liberal Arts         2         7         2           College of Science         33         20         27           71         55         73   | 5 5 5                             | -         | 2              | 1         |
| 18  |                                   | 14        |                |           |
| Honors Baccalaureate in Fine Arts   | College of Science                | 3         | 2              | 3         |
| College of Liberal Arts         -         -         1           Honors Baccalaureate in Science         -         -         1           College of Agricultural Sciences         9         4         8           College of Business         1         2         4           College of Engineering         23         17         29           College of Forestry         -         1         1         1           College of Health and Human Sciences         3         4         2           College of Liberal Arts         2         7         2           College of Science         33         20         27           71         55         73  |                                   | 18        | 18             | 12        |
| Honors Baccalaureate in Science   College of Agricultural Sciences   9   4   8  | Honors Baccalaureate in Fine Arts |           |                |           |
| College of Agricultural Sciences       9       4       8         College of Business       1       2       4         College of Engineering       23       17       29         College of Forestry       -       1       1         College of Health and Human Sciences       3       4       2         College of Liberal Arts       2       7       2         College of Science       33       20       27         71       55       73  | College of Liberal Arts           |           |                | 1         |
| College of Agricultural Sciences       9       4       8         College of Business       1       2       4         College of Engineering       23       17       29         College of Forestry       -       1       1         College of Health and Human Sciences       3       4       2         College of Liberal Arts       2       7       2         College of Science       33       20       27         71       55       73  | Hanna Banadawani i Oi             | -         | -              | 1         |
| College of Business       1       2       4         College of Engineering       23       17       29         College of Forestry       -       1       1         College of Health and Human Sciences       3       4       2         College of Liberal Arts       2       7       2         College of Science       33       20       27         71       55       73   |                                   | 0         |                | _         |
| College of Engineering       23       17       29         College of Forestry       -       1       1         College of Health and Human Sciences       3       4       2         College of Liberal Arts       2       7       2         College of Science       33       20       27         71       55       73   |                                   |           |                |           |
| College of Forestry       -       1       1         College of Health and Human Sciences       3       4       2         College of Liberal Arts       2       7       2         College of Science       33       20       27         71       55       73   | •                                 |           |                |           |
| College of Health and Human Sciences         3         4         2           College of Liberal Arts         2         7         2           College of Science         33         20         27           71         55         73   |                                   | 23        |                |           |
| College of Liberal Arts         2         7         2           College of Science         33         20         27           71         55         73  | ,                                 | -         |                |           |
| College of Science         33         20         27           71         55         73  | =                                 |           |                |           |
| 71 55 73  | •                                 |           |                |           |
|   | college of colorion               |           |                |           |
|   | Total Degrees Conferred           |           |                |           |
|   | <u> </u>                          | .,        | -,=.•          | .,        |

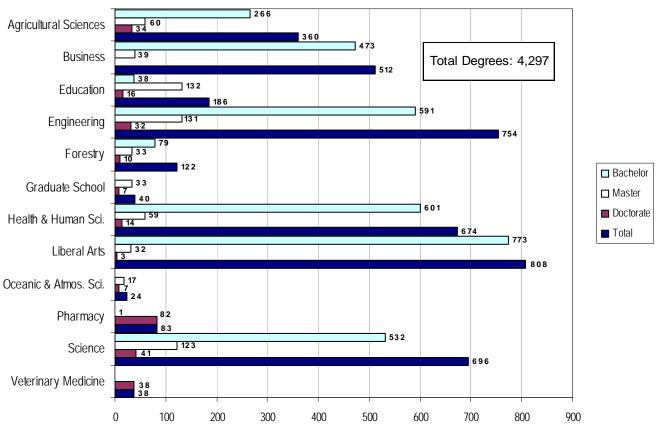
| Numbe              | r of De | grees   |         |
|--------------------|---------|---------|---------|
|                    | 2003-04 | 2004-05 | 2005-06 |
| Bachelor           | 3,081   | 3,183   | 3,353   |
| Master             | 728     | 759     | 636     |
| M.A.I.S.           | 30      | 19      | 24      |
| First Professional | 103     | 99      | 118     |
| Doctorate          | 172     | 159     | 166     |
| Total Degrees      | 4,114   | 4,219   | 4,297   |

### **Number of Students** 2003-04 2004-05 2005-06 Student Receiving 4,000 3,888 3,958 1 Degree 2 Degrees 101 118 135 3 Degrees 8 5 9 5 Degrees 2 **Total Students** 3,997 4,083 4,144

| Index                         |             |
|-------------------------------|-------------|
|                               | Page        |
| Academic Program Actions      | 11          |
| Age                           | 7           |
| By College / School           | 2–5, 7–9    |
| By Degree Type                | .1– 5, 7–10 |
| By Gender                     | 2–3, 7, 9   |
| By Major                      | 4–5         |
| By Residency                  | 7           |
| Certificates and Endorsements | 6           |
| Grade Point Averages          | 9           |
| Highlights                    | 12          |
| History of Degree Conferred   | 10          |
| M.A.I.S Degrees               | 6           |
| ROTC Commissions              | 6           |
| U.S. Minorities               | 3           |
|                               |             |



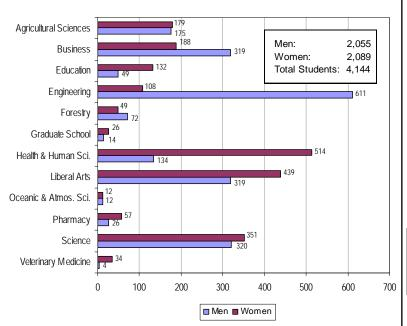
## **Degrees Conferred** by Academic Unit and Degree Type



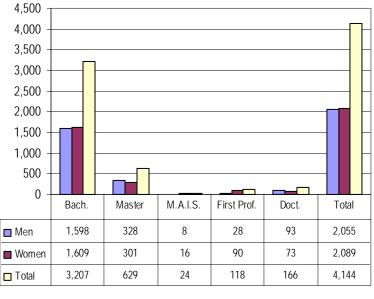
Duplicated headcount of students receiving more than one degree. Doctorate includes first professional degrees.

## **Number of Students graduated**





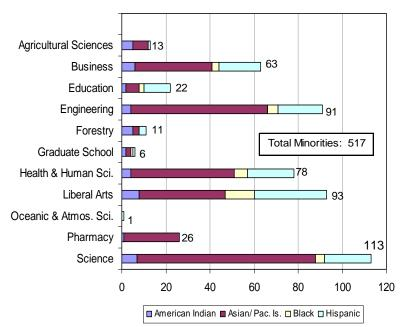
### By Gender and Degree Type



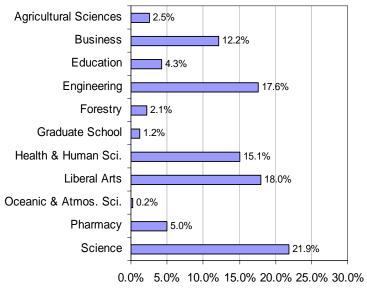


# Degrees Conferred—U.S. Minorities By Academic Unit

### **Number of U.S. Minorities**



### Percentage of Total U.S. Minority Graduates

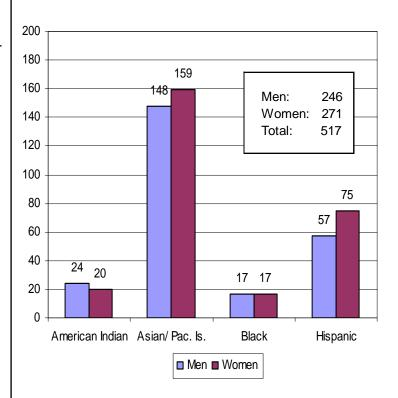


First Degree only, unduplicated headcount. Note: Minority status is self-reported.

# **Degrees Awarded to U.S. Minorities** by Academic Unit and Degree Type

|                       | American     | Asian/       |          |          |               |
|-----------------------|--------------|--------------|----------|----------|---------------|
| College/School        | Indian       | Pac. Is.     | Black    | Hispanic | Total         |
| Agricultural Sciences | 5            | 7            | -        | 1        | 13            |
| Business              | 6            | 35           | 3        | 19       | 63            |
| Education             | 2            | 6            | 2        | 12       | 22            |
| Engineering           | 4            | 62           | 5        | 20       | 91            |
| Forestry              | 5            | 3            | -        | 3        | 11            |
| Graduate School       | 2            | 2            | 1        | 1        | 6             |
| Health & Human Sci.   | 4            | 47           | 6        | 21       | 78            |
| Liberal Arts          | 8            | 39           | 13       | 33       | 93            |
| Oceanic & Atmos. Sci. | -            | -            | -        | 1        | 1             |
| Pharmacy              | 1            | 25           | -        | -        | 26            |
| Science               | 7            | 81           | 4        | 21       | 113           |
|                       |              |              |          |          |               |
| Bachelor              | 33           | 252          | 29       | 101      | 415           |
| Master                | 8            | 25           | 3        | 26       | 62            |
| M.A.I.S.              | 2            | 1            | -        | 1        | 4             |
| First Professional    | 1            | 24           | -        | -        | 25            |
| Doctorate             | -            | 5            | 2        | 4        | 11            |
| ,                     |              |              |          |          | <del></del> , |
| Total Minorities      | 44           | 307          | 34       | 132      | 517           |
| Percent of degrees aw | arded to U.S | S. minoritie | es = 12% | 6        |               |

# Degrees Awarded to U.S. Minorities by Gender





# **Degrees Awarded by Major—Academic Year**

| COLLEGE/SCHOOL                   | ВАСН   | MASTER | DOC | TOTAL | COLLEGE/SCHOOL                 | BACH | MASTER | DOC | TOTAL |
|----------------------------------|--------|--------|-----|-------|--------------------------------|------|--------|-----|-------|
| College of Agricultural Sciences |        |        |     |       | College of Engineering         |      |        |     |       |
| Agricultural and Resource        |        |        |     |       | Biological Engineering         | 17   | =      | -   | 17    |
| Economics                        | 3      | 2      | 1   | 6     | Bioresource Engineering        | -    | 3      | 1   | 4     |
| Agricultural Business            |        |        |     |       | Chemical Engineering           | 47   | 4      | 3   | 54    |
| Management                       | 14     | -      | -   | 14    | Civil Engineering              | 71   | 14     | 2   | 87    |
| Agricultural Education           | -      | 10     | -   | 10    | Computer Engineering           | 31   | -      | _   | 31    |
| Animal Science                   | -      | 1      | 4   | 5     | Computer Science               | 99   | 19     | 1   | 119   |
| Animal Sciences                  | 67     | -      | -   | 67    | Construction Engineering       |      |        |     |       |
| Bioresource Research             | 5      | -      | -   | 5     | Management                     | 57   | 1      | -   | 58    |
| Crop and Soil Science            | 10     | -      | -   | 10    | Electrical and Computer        |      |        |     |       |
| Crop Science                     | _      | 3      | 3   | 6     | Engineering                    | -    | 44     | 12  | 56    |
| Policy                           |        |        |     |       | Electrical and Electronics     |      |        |     |       |
| and Management                   | 5      | -      | -   | 5     | Engineering                    | 62   | -      | -   | 62    |
| Fisheries and Wildlife           | 49     | -      | -   | 49    | Engineering Physics            | 3    | -      | -   | 3     |
| Fisheries Science                | -      | 14     | 2   | 16    | Environmental Engineering      | 14   | -      | -   | 14    |
| Food Science and Technology      | 18     | 6      | 4   | 28    | Industrial Engineering         | 39   | 14     | 6   | 59    |
| General Agriculture              | 31     | -      | _   | 31    | Manufacturing Engineering      | 13   | -      | -   | 13    |
| Genetics                         | _      | 4      | 1   | 5     | Materials Science              | -    | 1      | 1   | 2     |
| Horticulture                     | 31     | 6      | 4   | 41    | Mechanical Engineering         | 109  | 16     | 4   | 129   |
| International Studies            | 2      | -      | _   | 2     | Nuclear Engineering            | 23   | 5      | 2   | 30    |
| Natural Resources*               | 20     | -      | _   | 20    | Ocean Engineering              | -    | 3      | -   | 3     |
| Rangeland Ecology and            | 20     |        |     |       | Radiation Health Physics       | 6    | 7      | -   | 13    |
| Management                       | 2      | -      | -   | 2     | TOTAL                          | 591  | 131    | 32  | 754   |
| Rangeland Resources              | 9      | 2      | 1   | 12    |                                |      |        |     | -     |
| Soil Science                     | _      | 5      | 3   | 8     | College of Forestry            |      |        |     |       |
| Toxicology                       | _      | -      | 7   | 7     | Forest Engineering             | 7    | 5      | 1   | 13    |
| Wildlife Science                 | _      | 7      | 4   | 11    | Forest Management              | 14   | =      | -   | 14    |
| TOTAL                            | 266    | 60     | 34  | 360   | Forest Recreation Resources    | 15   | -      | -   | 15    |
|                                  |        |        |     |       | Forest Resources               | -    | 9      | 1   | 10    |
| College of Business              |        |        |     |       | Forest Science                 | -    | 11     | 6   | 17    |
| Business Administration          | 472    | 39     | _   | 511   | Natural Resources*             | 30   | -      | -   | 30    |
| International Studies            | 1      | -      | _   | 1     | Outdoor Recreation Leadership  |      |        |     |       |
| TOTAL                            | 473    | 39     |     | 512   | and Tourism                    | 3    | -      | -   | 3     |
| 101112                           | 470    |        |     | 012   | Recreation Resource Management | 3    | -      | -   | 3     |
| College of Education             |        |        |     |       | Wood Science                   | -    | 8      | 2   | 10    |
| Adult Education                  | _      | 19     | _   | 19    | Wood Science and Technology    | 7    | -      | -   | 7     |
| College Student Services         | -      | 19     | -   | 19    | TOTAL                          | 79   | 33     | 10  | 122   |
| Administration                   | _      | 23     | _   | 23    |                                |      |        |     |       |
| Counseling                       | _      | 29     | 4   | 33    | Graduate School                |      |        |     |       |
| Education                        | 38     | 12     | 12  | 62    | Environmental Science          | -    | 7      | 2   | 9     |
| Teaching: Elementary Education   | -<br>- | 30     | 12  | 30    | Interdisciplinary Studies      | -    | 24     | _   | 24    |
| Teaching: Family and Consumer    | -      | 30     | -   | 30    | Molecular and Cellular Biology | -    | 1      | 3   | 4     |
| Sciences Ed                      | _      | 2      | _   | 2     | Plant Physiology               | -    | =      | 1   | 1     |
| Teaching: Language Arts          |        | _      |     | _     | Water Resources Engineering    | -    | 1      | 1   | 2     |
| Education                        | -      | 7      | _   | 7     | TOTAL                          | -    | 33     | 7   | 40    |
| Teaching: Music Education        | -      | 10     | -   | 10    |                                |      |        | -   |       |
| TOTAL                            | 38     | 132    | 16  | 186   |                                |      |        |     |       |
|                                  |        |        |     |       |                                |      |        |     |       |



TOTAL

773

32

3

808

| COLLEGE/SCHOOL                            | BACH     | MASTER | DOC | TOTAL   | COLLEGE/SCHOOL                  | BACH     | MASTER        | DOC     | TOTAL |
|---|----------|--------|-----|---------|---------------------------------|----------|---------------|---------|-------|
| College of Health and Human Sci           | ences    |        |     |         | College of Oceanic and Atmosp   | heric Sc | <u>iences</u> |         |       |
| Apparel Design                            | 29       | _      | _   | 29      | Atmospheric Sciences            | -        | -             | 1       | 1     |
| Design and Human Environment              | <u>-</u> | 8      |     | 8       | Marine Resource Management      | -        | 12            | -       | 12    |
| Occupational Safety                       | -        | O      | -   | O       | Oceanography                    | -        | 5             | 6       | 11    |
| Management                                | _        | 2      | _   | 2       | TOTAL                           | -        | 17            | 7       | 24    |
| Environmental Health and Safety           | 2        | -      | _   | 2       |                                 |          |               |         |       |
| Exercise and Sport Science                | 148      | 23     | 3   | 174     | College of Pharmacy             |          |               |         |       |
| Health Care Administration                | 33       | -      | -   | 33      | Pharmacy                        | -        | 1             | 2       | 3     |
| Health Promotion and Education            | 40       | _      | _   | 40      | Pharmacy, Doctor of Pharmacy    |          |               |         |       |
| Housing Studies                           | 11       | _      | _   | 11      | (4-year)                        | =        | -             | 80      | 80    |
| Human Development and Family              | 11       | -      | -   | 11      | TOTAL                           | -        | 1 -           | 82      | 83    |
| Sciences                                  | 196      | _      | _   | 196     |                                 |          |               |         |       |
| Human Development and Family              | 100      |        |     | 100     | College of Science              |          |               |         |       |
| Studies                                   | -        | 2      | 4   | 6       | Applied Physics                 | =        | 1             | -       | 1     |
| Human Performance                         | _        | -      | 1   | 1       | Biochemistry and Biophysics     | 21       | 1             | 1       | 23    |
| Interior Design                           | 20       | -      | -   | 20      | Biology                         | 121      | -             | _       | 121   |
| International Studies                     | 6        | _      | _   | 6       | Botany                          | 10       | -             | -       | 10    |
| Merchandising Management                  | 68       | _      | _   | 68      | Botany and Plant Pathology      | _        | 11            | 8       | 19    |
| Movement Studies in Disability            | -        | 2      | _   | 2       | Chemistry                       | 34       | 11            | 4       | 49    |
| Nutrition and Food Management             | 48       | 2      | 1   | 51      | Computational Physics           | 3        | -             | -       | 3     |
| Public Health                             | 40<br>-  | 20     | 5   | 25      | Earth Science                   | 3        | _             | _       | 3     |
| TOTAL                                     | 601      | 59     | 14  | 674     | Entomology                      | 1        | 2             | 3       | 6     |
| TOTAL                                     | 001      | 33     | 17  | 074     | Environmental Science           | 47       | _             | -       | 47    |
| Callege of Liberal Auto                   |          |        |     |         | General Science                 | 148      | _             | _       | 148   |
| College of Liberal Arts  American Studies | 1        |        |     | 4       | Geography                       | 10       | 14            | 2       | 26    |
|   | 1        | -      | -   | 1<br>34 | Geology                         | 10       | 5             | 6       | 21    |
| Anthropology                              | 34       | -      | -   | -       | International Studies           | 8        | 3             | O       | 8     |
| Applied Anthropology                      | -        | 14     | -   | 14      | Mathematical Sciences           |          | _             | _       |       |
| Applied Ethics                            | -        | 1      | -   | 1       | Mathematics                     | 1        |               |         | 1     |
| Applied Visual Arts                       | 59       | -      | -   | 59      |                                 | 26       | 15            | 1       | 42    |
| Art                                       | 29       | _      | -   | 29      | Mathematics Education           | -        | 11            | 4       | 15    |
| Creative Writing                          | -        | 7      | -   | 7       | Microbiology                    | 33       | 4             | 3       | 40    |
| Economics                                 | 15       | 4      | 2   | 21      | Natural Resources*              | 1        | -             | -       | 1     |
| English                                   | 59       | 3      | -   | 62      | Operations Research             | -        | 1             | -       | 1     |
| French                                    | 13       | -      | -   | 13      | Physics                         | 20       | 4             | 1       | 25    |
| German                                    | 6        | -      | -   | 6       | Science Education               | -        | 30            | 3       | 33    |
| History                                   | 38       | -      | -   | 38      | Statistics                      | =        | 10            | 3       | 13    |
| History of Science                        | -        | 1      | 1   | 2       | Zoology                         | 35       | 3             | 2       | 40    |
| International Studies                     | 5        | -      | -   | 5       | TOTAL                           | 532      | 123           | 41      | 696   |
| Liberal Studies                           | 161      | -      | -   | 161     |                                 |          |               |         |       |
| Music                                     | 17       | -      | -   | 17      | College of Veterinary Medicine  |          |               |         |       |
| Philosophy                                | 25       | -      | -   | 25      | Veterinary Medicine - DVM       | -        | -             | 38      | 38    |
| Political Science                         | 46       | -      | -   | 46      |                                 |          |               |         |       |
| Psychology                                | 108      | -      | -   | 108     | TOTAL                           | -        | -             | 38      | 38    |
| Public Policy                             | -        | 2      | -   | 2       |                                 |          |               |         |       |
| Sociology                                 | 52       | -      | =.  | 52      | TOTAL University                | 3,353    | 660           | 284     | 4,297 |
| Spanish                                   | 18       | -      | -   | 18      |                                 |          |               |         |       |
| Speech Communication                      | 87       | _      | _   | 87      | *Joint program involving Colleg | ges of A | gricultural 3 | Science | S.    |

<sup>\*</sup>Joint program involving Colleges of Agricultural Sciences Forestry, Liberal Arts and Science.



# Master of Arts in Interdisciplinary Studies (M.A.I.S.) Degrees

| Major                                   | Number |
|---|--------|
| Adult Education                         | 7      |
| Agricultural and Resource Economics     | 1      |
| Anthropology                            | 3      |
| Business Administration                 | 4      |
| College Student Services Administration | 3      |
| Economics                               | 1      |
| Education                               | 4      |
| English                                 | 4      |
| Ethnic Studies                          | 5      |
| Foreign Languages and Literatures       | 2      |
| Geology                                 | 1      |
| History                                 | 2      |
| Human Development and Family Studies    | 1      |
| Music                                   | 4      |
| Philosophy                              | 3      |
| Sociology                               | 2      |
| Speech Communication                    | 10     |
| Women Studies                           | 12     |
| Unknown                                 | 3      |
| Total                                   | 72     |

| TOTAL NUMBER OF M.A.I.S. DEGREES AWARDED | 24 |
|--|----|
|  |    |

Note: Each M.A.I.S. degree is comprised of three fields, one primary and two secondary. One field must be from

| ROTC Con     | nmissions | S       |         |         |
|--------------|-----------|---------|---------|---------|
|              | 2002-03   | 2003-04 | 2004-05 | 2005-06 |
| Air Force    | 18        | 10      | 4       | 14      |
| Army         | 20        | 20      | 21      | 9       |
| Navy/Marines | 22        | 14      | 32      | 29      |
| TOTAL        | 60        | 44      | 57      | 52      |
| Source: ROTC | units.    |         |         |         |

# Certificates, Initial Licensure, and Endorsements Conferred

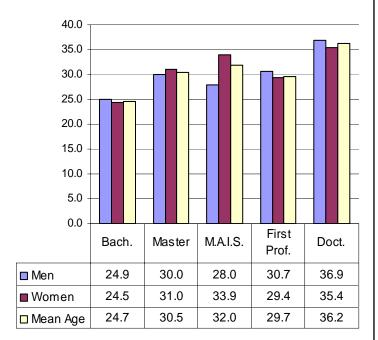
| Lindoi sements C                  |     | JIICU |       |
|-----------------------------------|-----|-------|-------|
|                                   | Men | Women | Total |
| Certificate                       |     |       |       |
| Accounting                        | 2   | -     | 2     |
| Applied Ethics                    | 2   | 2     | 4     |
| Geographic Information Science    | 8   | 3     | 11    |
| Gerontology                       | 1   | 8     | 9     |
| Latin American Affairs            | 1   | -     | 1     |
| Sub Total                         | 14  | 13    | 27    |
| Credential                        |     |       |       |
| Non-Degree Business               | 3   | -     | 3     |
| Non-Degree Liberal Arts           | -   | 2     | 2     |
| Sub Total                         | 3   | 2     | 5     |
| Educator's Endorsement            |     |       |       |
| Advanced Mathematics              | -   | 1     | 1     |
| Counseling, Track I               | 1   | -     | 1     |
| Family and Consumer Science       | -   | 1     | 1     |
| Health Education                  | 1   | -     | 1     |
| Mathematics, Basic                | -   | 1     | 1     |
| Physical Education                | 1   | 1     | 2     |
| Physical Education, Adapted       | -   | 1     | 1     |
| Sub Total                         | 3   | 5     | 8     |
| Initial Licensure                 |     |       |       |
| Early Childhood Teacher Education | 22  | 73    | 95    |
| Elementary Education              | 31  | 78    | 109   |
| Junior High/Middle School         | 34  | 67    | 101   |
| Secondary Teacher Education       | 53  | 77    | 130   |
| Sub Total                         | 140 | 295   | 435   |
| Continuing Licensure              |     |       |       |
| Early Childhood Teacher Education | 4   | 4     | 8     |
| Elementary Education              | 4   | 7     | 11    |
| Junior High/Middle School         | 11  | 8     | 19    |
| Secondary Teacher Education       | 13  | 9     | 22    |
| Sub Total                         | 32  | 28    | 60    |
|                                   |     |       |       |
| TOTAL                             | 192 | 343   | 535   |



# **Degrees Conferred by Type and College**

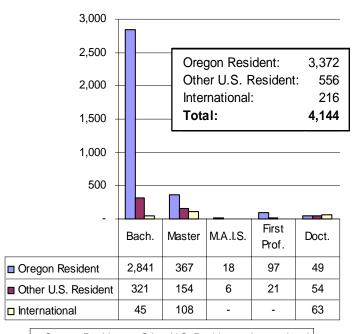
| Degree | •   | AGR | BUS | ED  | ENGR | FOR | GRAD | HHS | LA  | ос | PHARM | SCI | VM | Total |
|--------|---|-----|-----|-----|------|-----|------|-----|-----|----|-------|-----|----|-------|
| BA     | Bachelor of Arts                            | 2   | 36  | 8   | 2    | -   | -    | 5   | 313 | -  | -     | 8   | -  | 374   |
| BFA    | Bachelor of Fine Arts                       | -   | -   | -   | -    | -   | -    | -   | 59  | -  | -     | -   | -  | 59    |
| BS     | Bachelor of Science                         | 256 | 432 | 30  | 560  | 78  | -    | 593 | 391 | -  | -     | 494 | -  | 2,834 |
| HBA    | Honors Bachelor of Arts                     | -   | 1   | -   | -    | -   | -    | 1   | 7   | -  | -     | 3   | -  | 12    |
| HBFA   | Honors Bachelor of Fine Arts                | -   | -   | -   | -    | -   | -    | -   | 1   | -  | -     | -   | -  | 1     |
| HBS    | Honors Bachelor of Science                  | 8   | 4   | -   | 29   | 1   | -    | 2   | 2   | -  | -     | 27  | -  | 73    |
| EDM    | Master of Education                         | -   | -   | 51  | -    | -   | -    | -   | -   | -  | -     | -   | -  | 51    |
| MA     | Master of Arts                              | -   | -   | -   | -    | -   | -    | 1   | 18  | -  | -     | 1   | -  | 20    |
| MAT    | Master of Arts Teaching                     | -   | -   | 49  | -    | -   | -    | -   | -   | -  | -     | -   | -  | 49    |
| MBA    | Master of Business Administration           | -   | 39  | -   | -    | -   | -    | -   | -   | -  | -     | -   | -  | 39    |
| MBE    | Master of Business and Engineering          | -   | -   | -   | 1    | -   | -    | -   | -   | -  | -     | -   | -  | 1     |
| MENG   | Master of Engineering                       | -   | -   | -   | 16   | -   | -    | -   | -   | -  | -     | -   | -  | 16    |
| MF     | Master of Forestry                          | -   | -   | -   | -    | 6   | -    | -   | -   | -  | -     | -   | -  | 6     |
| MFA    | Master of Fine Arts                         | -   | -   | -   | -    | -   | -    | -   | 7   | -  | -     | -   | -  | 7     |
| MOCE   | Master of Ocean Engineering                 | -   | -   | -   | 3    | -   | -    | -   | -   | -  | -     | -   | -  | 3     |
| MPH    | Master of Public Health                     | -   | -   | -   | -    | -   | -    | 19  | -   | -  | -     | -   | -  | 19    |
| MPP    | Master of Public Policy                     | -   | -   | -   | -    | -   | -    | -   | 2   | -  | -     | -   | -  | 2     |
| MS     | Master of Science                           | 60  | -   | 32  | 111  | 27  | 9    | 39  | 5   | 17 | 1     | 122 | -  | 423   |
| MAIS   | Master of Arts in Interdisciplinary Studies | -   | -   | -   | -    | -   | 24   | -   | -   | -  | -     | -   | -  | 24    |
| D PHAR |   | -   | -   | -   | -    | -   | -    | -   | -   | -  | 80    | -   | -  | 80    |
| DVM    | Doctor of Veterinary Medicine               | -   | -   | -   | -    | -   | -    | -   | -   | -  | -     | -   | 38 | 38    |
| EDD    | Doctor of Education                         | -   | -   | 3   | -    | -   | -    | -   | -   | -  | -     | -   | -  | 3     |
| PHD    | Doctor of Philosophy                        | 34  | -   | 13  | 32   | 10  | 7    | 14  | 3   | 7  | 2     | 41  | -  | 163   |
| TOTAL  |   | 360 | 512 | 186 | 754  | 122 | 40   | 674 | 808 | 24 | 83    | 696 | 38 | 4,297 |

### **Average Age of Graduates**



■ Men ■ Women □ Mean Age

### **Residency of Graduates**



□ Oregon Resident □ Other U.S. Resident □ International

# Oregon State

# Headcount of Students Awarded a Degree By College/School

|  |                  | Bachelor                   |                         |                  | Master                     |            |                  | Doctorate                                   |                         | All      |       |
|--|------------------|----------------------------|-------------------------|------------------|----------------------------|------------|------------------|---|-------------------------|----------|-------|
|  | <b>4</b>         |                            | % of Total              | ¥                | 704 Ioto T 90 /0           | % of Total | <b>4</b>         | 0/ وقر تماما فود                            | % of Total              | L C      |       |
| College/School                           | # or<br>Students | % of 1 otal for<br>College | Bach. Deg. lor<br>Univ. | # or<br>Students | % of 1 otal for<br>College | for Univ.  | # or<br>Students | % of Fotal for Doct. Deg. for College Univ. | Doct. Deg. Iof<br>Univ. | Students | %     |
| Agricultural Sciences                    | 261              | 73.7                       | 8.1                     | 29               | 16.7                       | 9.0        | 34               | 9.6   | 12.0                    | 354      | 8.5   |
| Business                                 | 469              | 92.5                       | 14.6                    | 38               | 7.5                        | 5.8        | ,                | ı   | ı                       | 202      | 12.2  |
| Education                                | 33               | 18.2                       | 1.0                     | 132              | 72.9                       | 20.2       | 16               | 8.8   | 5.6                     | 181      | 4.4   |
| Engineering                              | 558              | 9.77                       | 17.4                    | 129              | 17.9                       | 19.8       | 32               | 4.5   | 11.3                    | 719      | 17.4  |
| Forestry                                 | 62               | 65.3                       | 2.5                     | 32               | 26.4                       | 6.9        | 10               | 8.3   | 3.5                     | 121      | 2.9   |
| Graduate School*                         | ,                | ı                          | 1                       | 33               | 82.5                       | 5.1        | 7                | 17.5  | 2.5                     | 40       | 1.0   |
| Health and Human Sciences                | 575              | 88.7                       | 17.9                    | 29               | 9.1                        | 9.0        | 41               | 2.2   | 4.9                     | 648      | 15.6  |
| Liberal Arts                             | 723              | 95.4                       | 22.5                    | 32               | 4.2                        | 6.9        | ю                | 0.4   | 1.1                     | 758      | 18.3  |
| Oceanic and Atmospheric Sciences         | •                | ı                          | 1                       | 17               | 70.8                       | 2.6        | 7                | 29.2  | 2.5                     | 24       | 9.0   |
| Pharmacy**                               | •                | ı                          |                         | ~                | 1.2                        | 0.2        | 82               | 98.8  | 28.9                    | 83       | 2.0   |
| Science                                  | 209              | 75.9                       | 15.9                    | 121              | 18.0                       | 18.5       | 4                | 6.1   | 14.4                    | 671      | 16.2  |
| Veterinary Medicine***                   | ı                | ı                          |                         | ı                |                            |            | 38               | 100.0                                       | 13.4                    | 38       | 6.0   |
| TOTAL                                    | 3,207            | 4.77                       | 100.0                   | 653              | 15.8                       | 100.0      | 284              | 6.9   | 100.0                   | 4,144    | 100.0 |
| First degree only undublicated beaucount |                  |                            |                         |                  |                            |            |                  |   |                         |          |       |

First degree only, unduplicated headcount.

<sup>\*</sup>Masters in Graduate School include students receiving M.A.I.S. degrees.

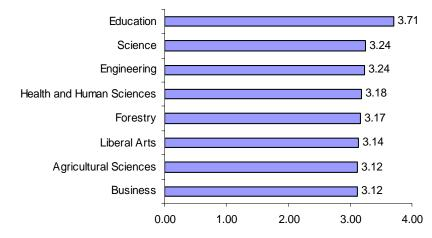
<sup>\*\*</sup>Doctorates in Pharmacy include Pharm D. First Professional degrees.

<sup>\*\*\*</sup>Doctorate in Veterinary Medicine include D.V.M. First Professional degrees.

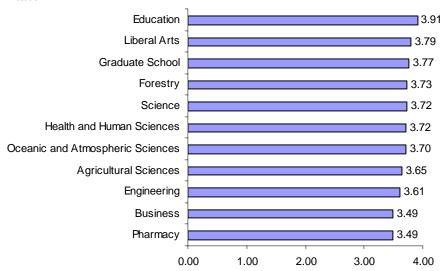


# **Grade Point Average of Graduates**

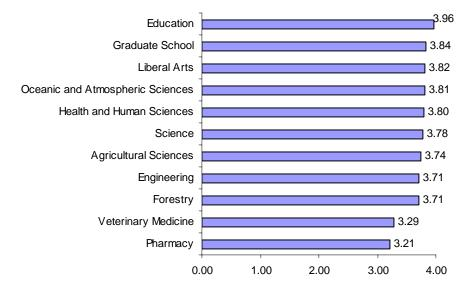
### **Bachelor**



### Master

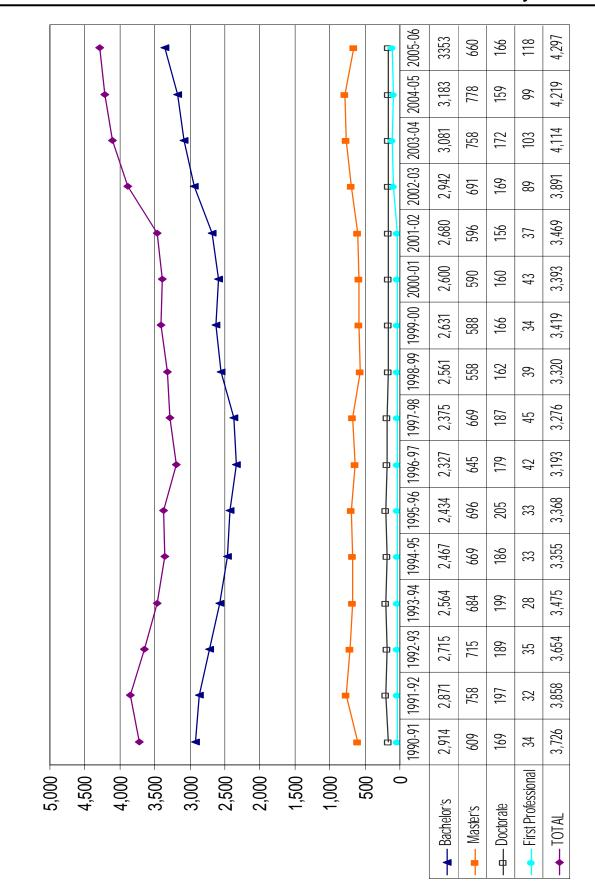


### **Doctorate and First Professional**



| Grade Point Average-<br>by Degree Type<br>and Gender |         |      |  |  |
|--|---------|------|--|--|
|  | 2005    | 2006 |  |  |
| Bachelor   |         |      |  |  |
| Men  | 3.12    | 3.12 |  |  |
| Women  | 3.23    | 3.24 |  |  |
| ALL  | 3.17    | 3.18 |  |  |
| Master   |         |      |  |  |
| Men  | 3.68    | 3.64 |  |  |
| Women  | 3.80    | 3.81 |  |  |
| ALL  | 3.74    | 3.72 |  |  |
|  |         |      |  |  |
| M.A.I.S.   |         |      |  |  |
| Men  | 3.66    | 3.70 |  |  |
| Women  | 3.78    | 3.79 |  |  |
| ALL  | 3.76    | 3.76 |  |  |
| First Profe  | ssional |      |  |  |
| Men  | 3.07    | 3.16 |  |  |
| Women  | 3.15    | 3.24 |  |  |
| ALL  | 3.12    | 3.22 |  |  |
| Doctorate  |         |      |  |  |
| Men  | 3.77    | 3.74 |  |  |
| Women  | 3.82    | 3.82 |  |  |
| ALL  | 3.72    | 3.78 |  |  |
| Graduating Class                                     |         |      |  |  |
| Men  | 3.25    | 3.24 |  |  |
| Women  | 3.36    | 3.35 |  |  |
| ALL  | 3.30    | 3.29 |  |  |

Degrees Conferred by Degree type: Academic Years 1990-01 to 2005-06



Note: The number of First Professional degrees awarded between 1990–91 and 1995–96 is for Doctor of Veterinary Medicine only. From 1996–97 to present, the First Professional degrees include both the DVM and Doctor of Pharmacy degrees.



# **Academic and Related Program Actions** New — Suspended — Terminated

| Degree/Certificate/ Action | Programs  | Approval Date | Initiated Date |
|----------------------------|---|---------------|----------------|
|                            | NEW PROGRAMS/ACADEMIC UNITS   |               |                |
|                            | Academic Degree Programs: New   |               |                |
| B.S.                       | Forest Operations Management Department of Forest Engineering College of Forestry   | 5/5/2006      | Fall 2006      |
| Margadi                    | Academic Degree Programs: ExistingChanged/Renamed   |               |                |
| Merged:                    | B.S. in Computer Engineering and B.S. in Electrical and Electronics Engineering to <b>B.S. in</b> Electrical and Computer Engineering  School of Electrical Engineering and Computer Science College of Engineering | 6/2/2006      | Summer 2006    |
| Renamed:                   | M.S., Ph.D. in Bioresource Engineering to M.S., Ph.D. in Biological and Ecological  |               |                |
|                            | Engineering Department of Biological and Ecological Engineering College of Agricultural Sciences  | 3/2/2006      | Fall 2006      |
| Renamed:                   | B.S. in Forest Recreation Resources to <b>B.S. in Recreation Resource Management</b> Department of Forest Resources College of Forestry   | 3/2/2006      | Spring 2006    |
| Renamed:                   | B.S. in Health Care Administration to <b>B.S. in Health Management and Policy</b><br>Department of Public Health<br>College of Health and Human Sciences  | 3/2/2006      | Fall 2006      |
| Renamed:                   | Graduate Certificate in Health Care Administration to <b>Graduate Certificate in Health Management and Policy</b> Department of Public Health College of Health and Human Sciences                                  | 3/2/2006      | Fall 2006      |
| Renamed:                   | B.S., M.S., in Health Promotion and Education to <b>B.S., M.S. in Health Promotion and Health Behavior</b> Department of Public Health College of Health and Human Sciences   | 3/2/2006      | Spring 2006    |
| Renamed:                   | B.S., M.S., Ph.D. in Rangeland Resources to B.S., M.Agr., M.S., Ph.D. in Rangeland Ecology and Management College of Agricultural Sciences  | 4/6/2006      | Fall 2006      |
|                            | Other Academic Program Actions  |               |                |
| Merged:                    | Department of Exercise and Sport Science and Department of Nutrition and Food Management to establish <b>Department of Nutrition and Exercise Science</b> College of Health and Human Science                       | 7/14/2005     | Summer 2006    |
| Renamed:                   | Department of Bioengineering to <b>Department of Biological and Ecological Engineering</b> College of Agricultural Sciences   | 3/2/2006      | Spring 2006    |
|                            | SUSPENDED PROGRAMS/ACADEMIC UNITS   |               |                |
| None                       |   |               |                |
|                            | TERMINATED PROGRAMS/ACADEMIC UNITS  |               |                |
| B.S.                       | Computer Engineering; School of Electrical Engineering and Computer Science College of Engineering  | 6/2/2006      | Summer 2012*   |
| B.S.                       | Electrical and Electronics Engineering School of Electrical Engineering and Computer Science College of Engineering   | 6/2/2006      | Summer 2012*   |
| M.A., M.S., Ph.D.          | Plant Physiology<br>Graduate School   | 8/8/2005      | Spring 2006    |
| Department                 | Department of Exercise and Sport Science College of Health and Human Sciences   | 7/4/2005      | Summer 2006    |
| Department                 | Department of Nutrition and Food Management College of Health and Human Sciences  | 7/4/2005      | Summer 2006    |

<sup>\*</sup>No new students beginning Fall 2006. The degree program will be slowly phased out through Summer 2012.

Note: Approval date reflects a final decision made by the Oregon State Board of Higher Education, the OUS Office of Academic Affairs, or the OSU Office of Academic Affairs.
Sources: Office of Academic Programs and Academic Assessment

# Oregon State

### **Highlights**

- The number of degrees awarded during the 2005-06 academic year was 4,297. In all, OSU has awarded 187,344 degrees through 137 annual commencements.
- Compared to 2004-05, the total number of degrees awarded increased by 1.8%. The number of Bachelor degrees increased by 5.3%; First Professional degrees increased by 19.2%; Master's degrees decreased by 15.2%; and Doctoral degrees increased by 4.4%.
- No students received five degrees; 9 students received three degrees; and 135 students received two degrees.
- The College of Liberal Arts awarded the largest number of degrees (808) when compared to the other academic units.
- The average age for Bachelor, Master, M.A.I.S, First Professional, and Doctorate degree recipients was 24.7, 30.5, 32.0, 29.7, and 36.2, respectively.
- The College of Science had the largest percentage of U.S. minority graduates: 21.9%.
- The number of U.S. minority graduates was 517 or 12% of all graduates in 2005-2006. More U.S. minority women (271) than men (246) earned degrees in 2005-2006 at OSU.
- 81.4% of the graduates were Oregon residents; 13.4% of the graduates were from other U.S. states; and 5.2% of the graduates were international students.

■ The grade point average (GPA) for students receiving Bachelor, Master, M.A.I.S, First Professional, and Doctorate degrees was 3.18, 3.72, 3.76, 3.22, and 3.78, respectively.

### Top Five Majors by Degree Type: Bachelor's 472 **Business Administration** Human Development and Family Sciences 196 Liberal Studies 161 **Exercise and Sport Science** 148 General Science 148 Master's Electrical and Computer Engineering 44 **Business Administration** 39 Teaching: Elementary Education 30 Science Education 30 Counseling 29 **Doctorate** Pharmacy, Doctor of Pharmacy (4-year) 80 Veterinary Medicine - DVM 38 **Electrical and Computer Engineering** 12 Education 12 Botany and Plant Pathology 8

## 137th Commencement



